Advantages of RVs from Space

Peter Plavchan Associate Professor George Mason University

PlavchanPeter http://exo.gmu.edu pplavcha@gmu.edu

EarthFinder

A NASA Probe Mission Concept study for input into the 2020 Astrophysics Decadal

Credit: Ball Aerospace

EarthFinder

A NASA Probe Mission Concept study for input into the 2020 Astrophysics Decadal

Radial Velocities ...

Credit: Ball Aerospace

EarthFinder

A NASA Probe Mission Concept study for input into the 2020 Astrophysics Decadal

Radial Velocities ... in space!

Credit: Ball Aerospace

EarthFinder Team

Peter Plavchan (PI, George Mason University)

Gautam Vasisht (Co-I, Instrument team lead, NASA Jet Propulsion Lab)

Chas Beichman (Instrument team lead, NASA Exoplanet Science Institute)

Heather Cegla (Stellar Activity team lead, U. Geneva)

Xavier Dumusque (Stellar Activity team lead, U Geneva)

Sharon Wang (Telluric team lead, Carnegie DTM)

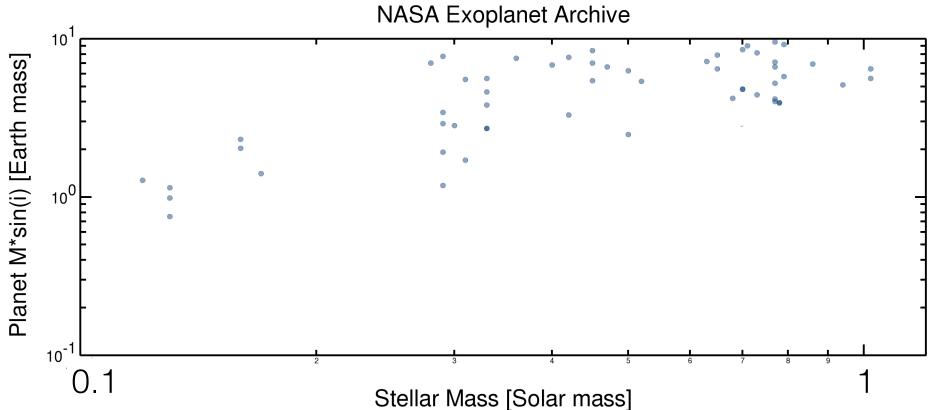
Peter Gao (Ancillary Science team lead, UC Berkeley)

Courtney Dressing (Ancillary Science team lead, UC Berkeley)

Fabienne Bastien (Penn State University) Sarbani Basu (Yale) Thomas Beatty (Penn State) Andrew Bechter (Notre Dame) Eric Bechter (Notre Dame) Cullen Blake (U Penn) Vincent Bourrier (University of Geneva) Bryson Cale (George Mason University) Enrique Herrero Casas (CSIC-IEEC) David Ciardi (NASA Exoplanet Science Institute) Jonathan Crass (Notre Dame) Katherine de Kleer (Caltech/MIT) Scott Diddams (NIST) Jason Eastman (Harvard) Debra Fischer (Yale) Jonathan Gagné (U Montreal)

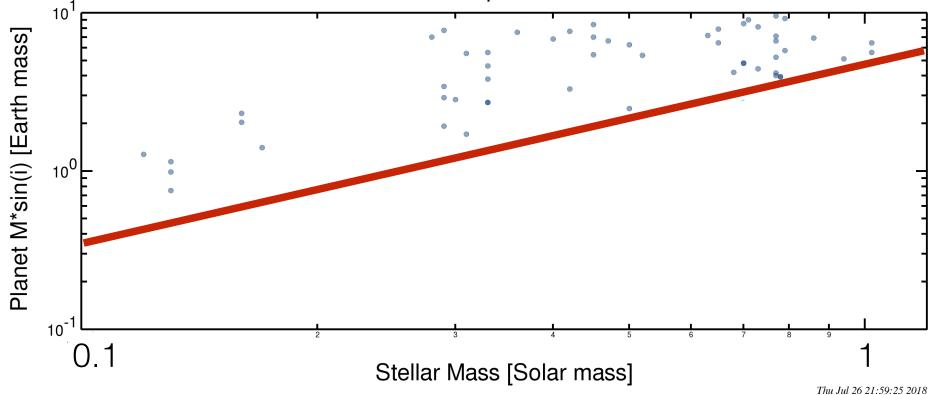
Catherine Grier (Penn State) Richard Hall (University of Cambridge) Sam Halverson (MIT) Bahaa Hamze (George Mason University) Andrew Howard (Caltech) Eliza Kempton (U Maryland) Natasha Latouf (George Mason University) Stephanie Leifer (NASA Jet Propulsion Lab) Paul Lightsey (Ball Aerospace) Casey Lisse (JHU/APL) Emily Martin (UCLA) William Matzko (George Mason University) Andrew Mayo (Technical University of Denmark) Simon Murphy (University of Sydney) Patrick Newman (George Mason University) Scott Papp (NIST) Benjamin Pope (New York University) Bill Purcell (Ball Aerospace) Sam Quinn (Harvard University) Ignasi Ribas (CSIC-IEEC) Albert Rosich (CSIC-IEEE) Sophia Sanchez-Maes (Yale University) Angelle Tanner (Mississippi State) Samantha Thompson (University of Cambridge) Kerry Vahala (Caltech) Ji Wang (Caltech) Peter Williams (Northern Virginia Community College) Alex Wise (University of Delaware) Jason Wright (Penn State)

Discovery, mass and orbit characterization of Earth-mass exoplanets orbiting nearest Sun-like stars

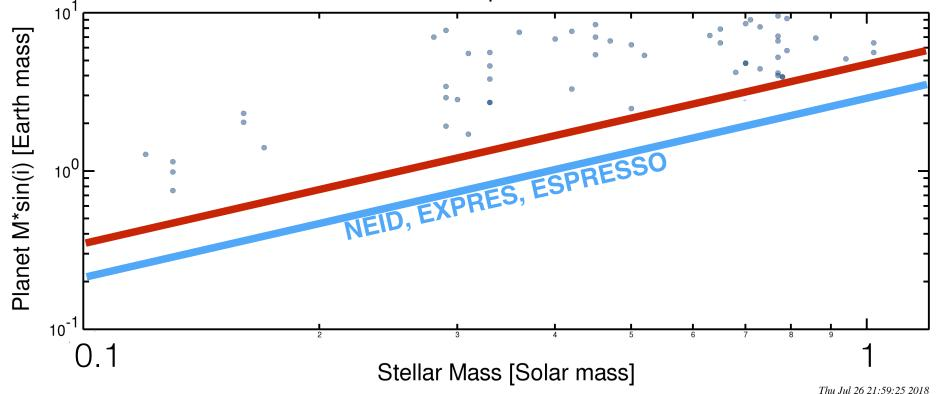


Thu Jul 26 21:59:25 2018

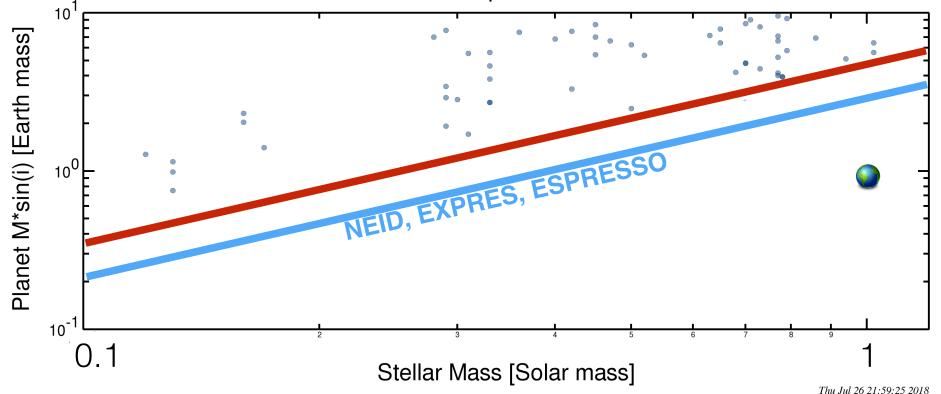
Discovery, mass and orbit characterization of Earth-mass exoplanets orbiting nearest Sun-like stars



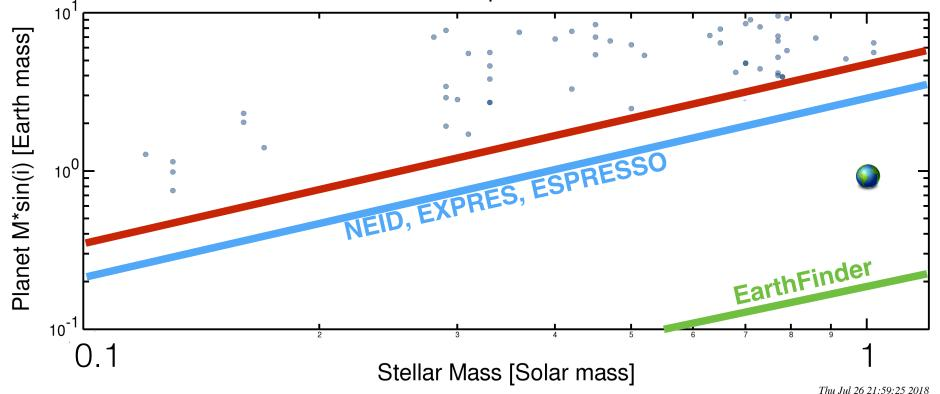
Discovery, mass and orbit characterization of Earth-mass exoplanets orbiting nearest Sun-like stars



Discovery, mass and orbit characterization of Earth-mass exoplanets orbiting nearest Sun-like stars

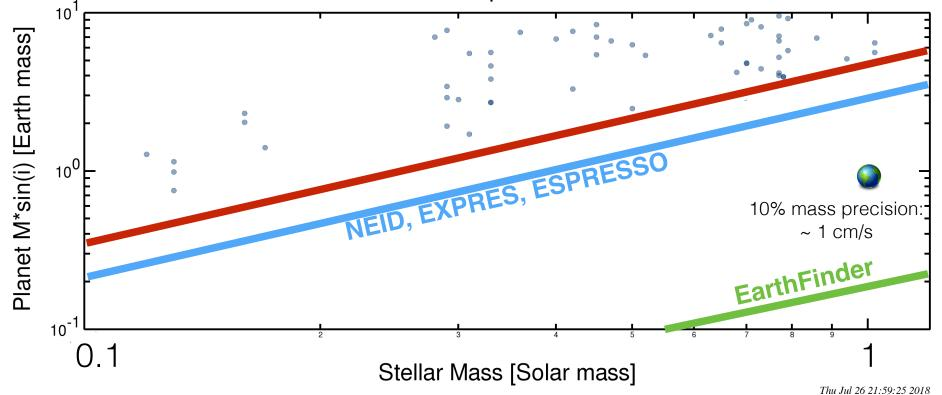


Discovery, mass and orbit characterization of Earth-mass exoplanets orbiting nearest Sun-like stars



Discovery, mass and orbit characterization of Earth-mass exoplanets orbiting nearest Sun-like stars

NASA Exoplanet Archive



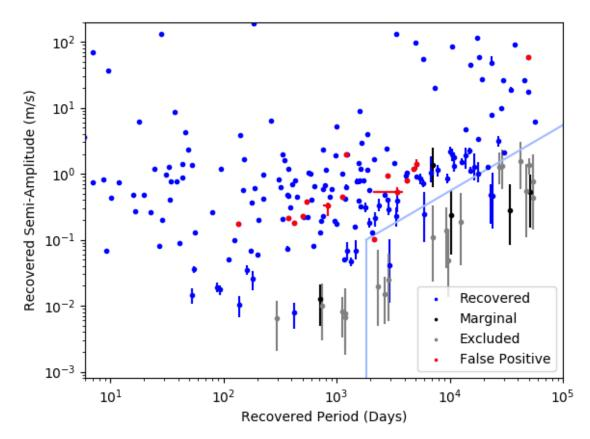
11

Survey Yield

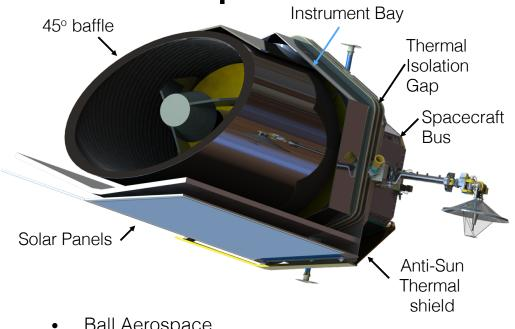
Simulated yield from 5 year survey

- 63 HabEx direct imaging targets
- Simulated planetary systems for each
- Simulated space-cadence with EarthFinder field of regard
- With perfect stellar activity correction

Yes, EarthFinder can recover Earth-mass planets orbiting the target stars (e.g. it has the photons)

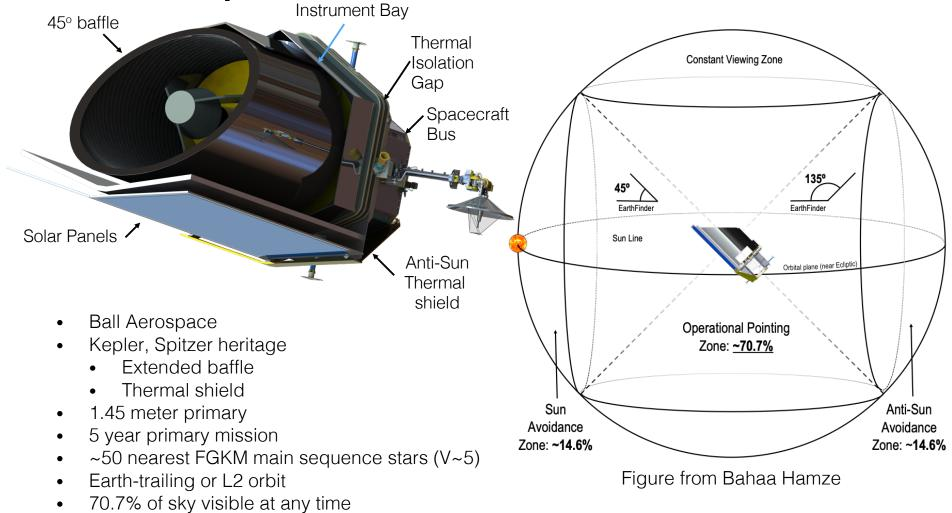


Spacecraft & Orbit




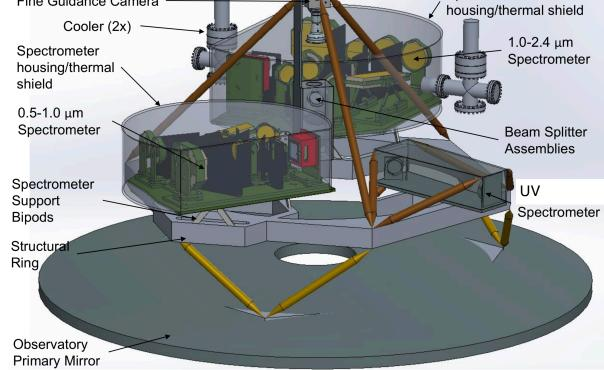
- **Ball Aerospace**
- Kepler, Spitzer heritage ٠
 - Extended baffle •
 - Thermal shield •
- 1.45 meter primary ٠
- 5 year primary mission ٠
- ~50 nearest FGKM main sequence stars (V~5) •

Spacecraft & Orbit



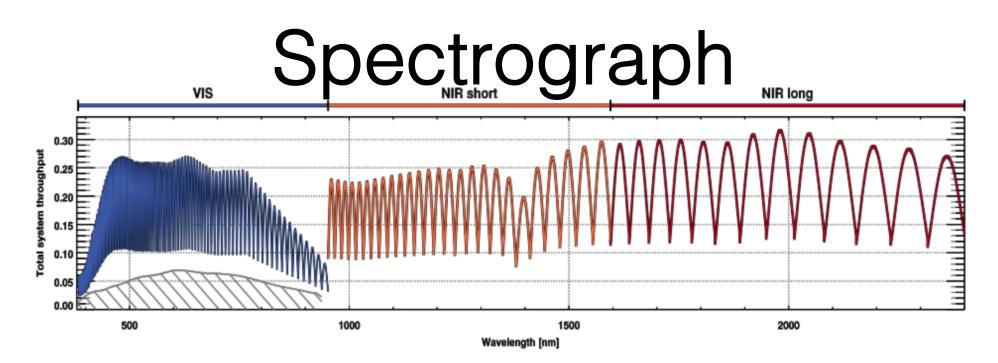
- Minimum two three-month visibility windows every year
- 29% of sky in continuous viewing zone





Spectrograph:

- High-resolution (R~150-200k)
- Diffraction-limited (Single mode fiber spatial illumination stability)
- Laser frequency micro-comb wavelength calibration & 1 cm/s thermal stability
- Visible arm: 380-900 nm
- NIR arm: 900-2400 nm
- Small UV arm for 280 nm MgI chromospheric activity indicator



Significant efficiency gains when diffraction limited

Spectrograph:

- High-resolution (R~150-200k)
- Diffraction-limited (Single mode fiber spatial illumination stability)
- Laser frequency micro-comb wavelength calibration & 1 cm/s thermal stability
- Visible arm: 380-900 nm
- NIR arm: 900-2400 nm
- Small UV arm for 280 nm MgI chromospheric activity indicator

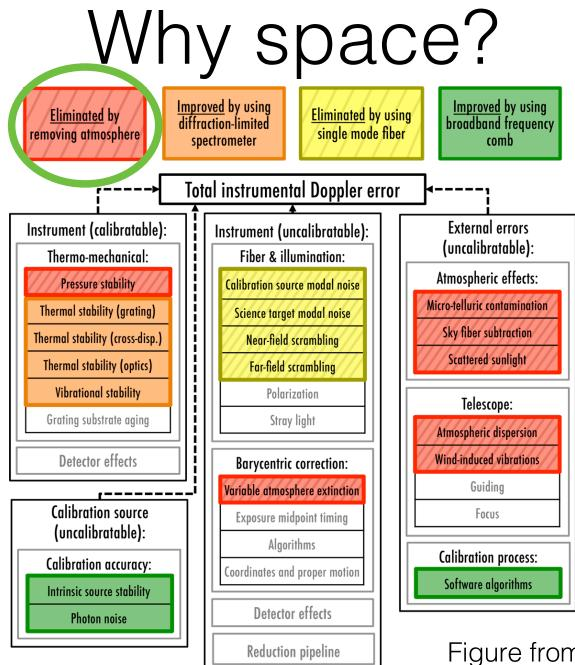
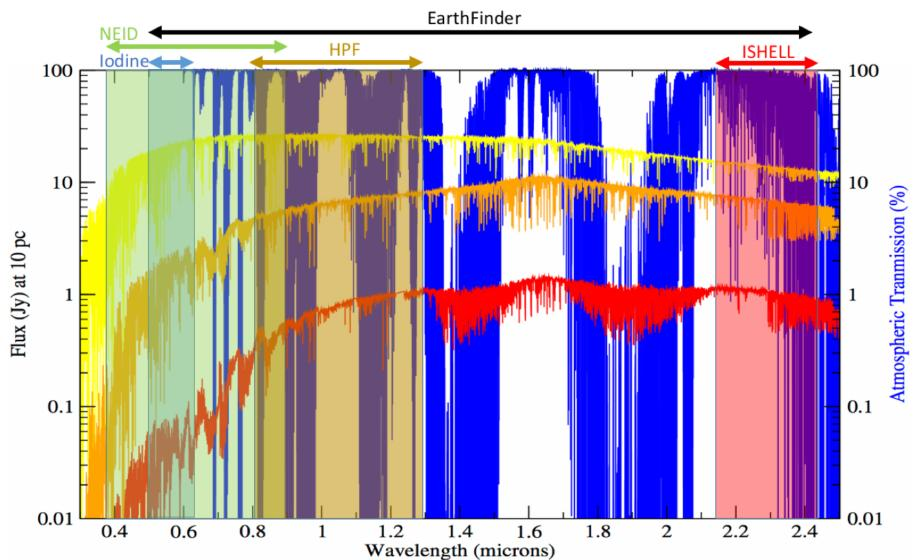
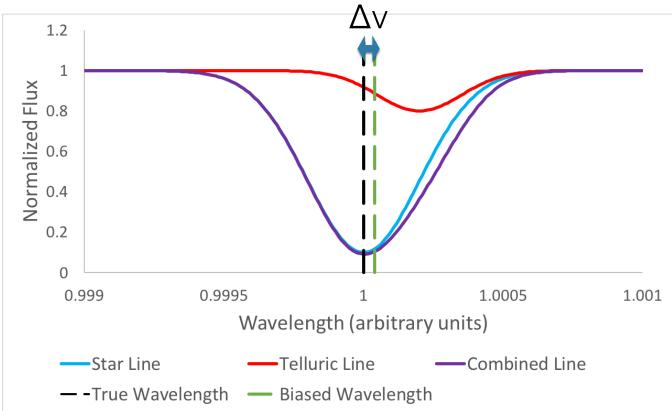


Figure from Sam Halverson

Will the Earth's atmosphere limit RV precision on the ground?

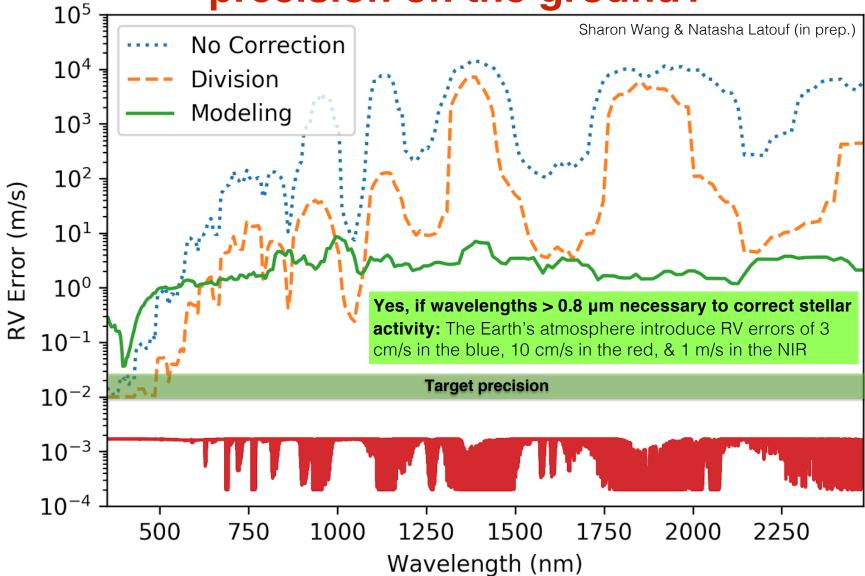


The telluric challenge



We simulated the impact of synthetic telluric lines in synthetic observed stellar spectra, and tested different methods of correcting them, and did an empirical comparison to iSHELL spectra

Will the Earth's atmosphere limit RV precision on the ground?



Can we "solve" stellar activity?

Approaches under exploration for activity mitigation:

Wavelength Coverage (e.g. CARMENES)

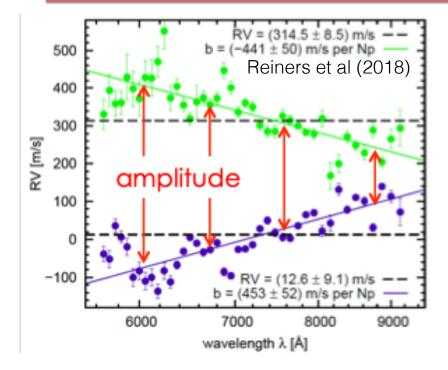
Cadence (e.g. MINERVA)

R~200k resolution (e.g. ESPRESSO)

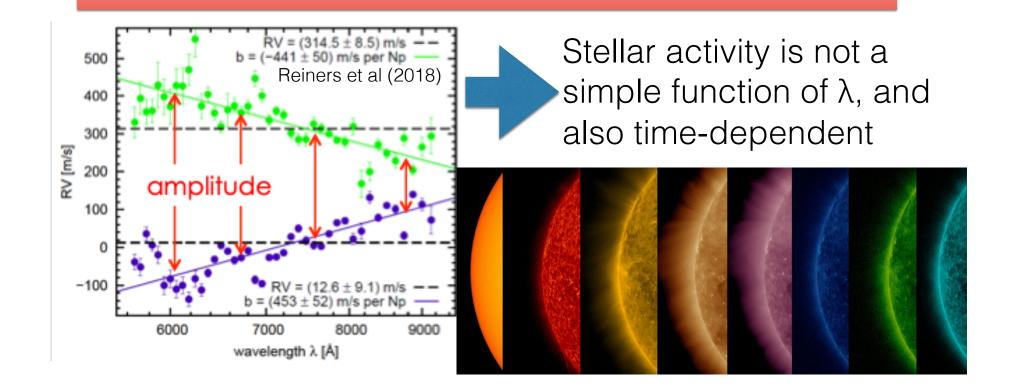
Line-by-line analysis (Lanza et al. 2018)

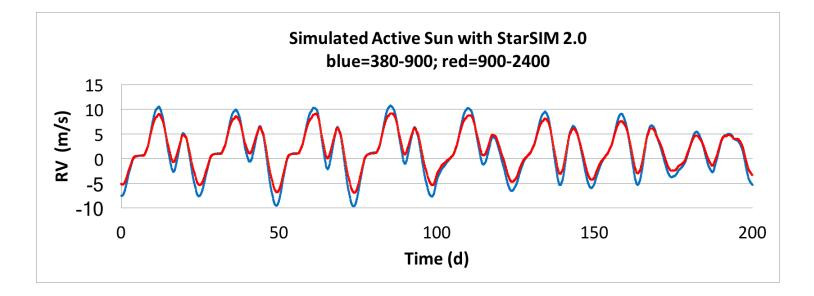
Simultaneous photometry (e.g. Oshagh et al. 2017, RVxK2)

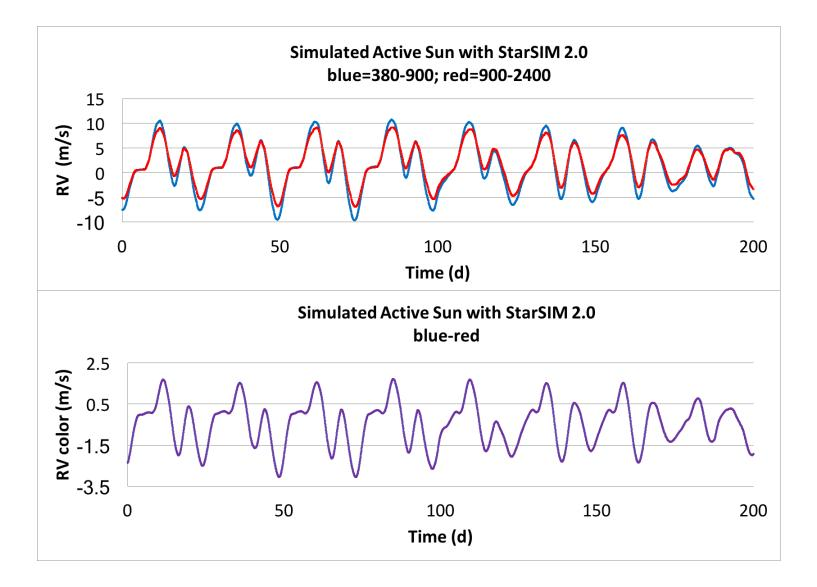
To first order, RV~1/ λ was expected for cool starspots (eg Reiners et al. 2010),and observed for T Tauri stars, Barnard's star with HARPS, and now CARMENES:



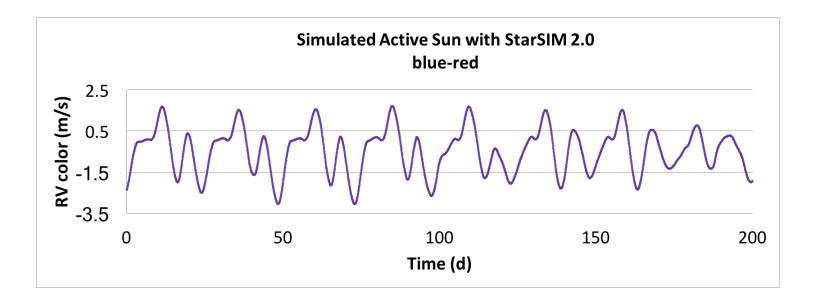
To first order, $RV \sim 1/\lambda$ was expected for cool starspots (eg Reiners et al. 2010), and observed for T Tauri stars, Barnard's star with HARPS, and now CARMENES:



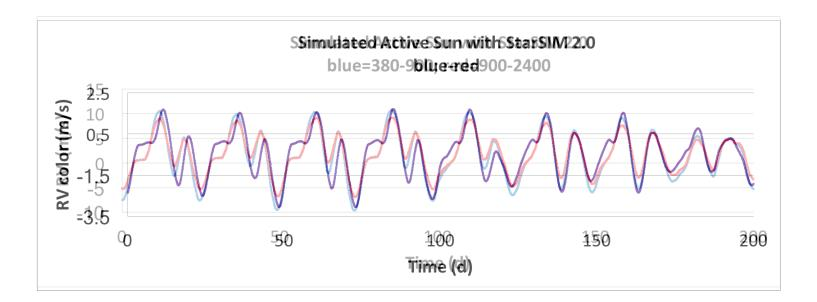


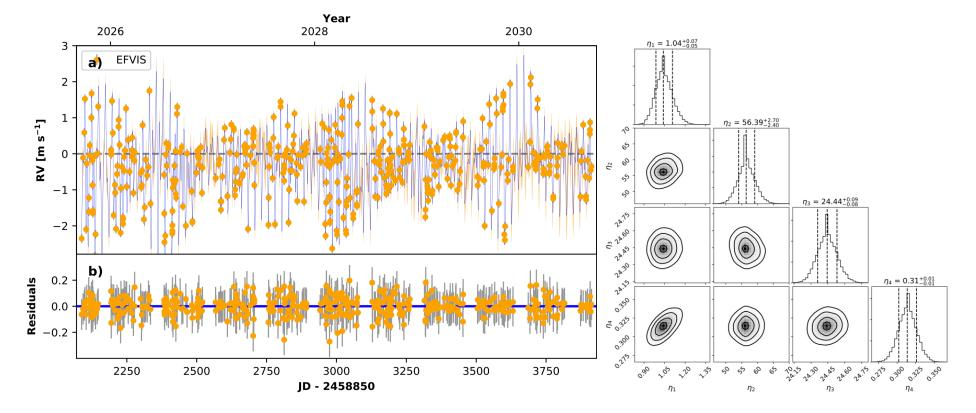


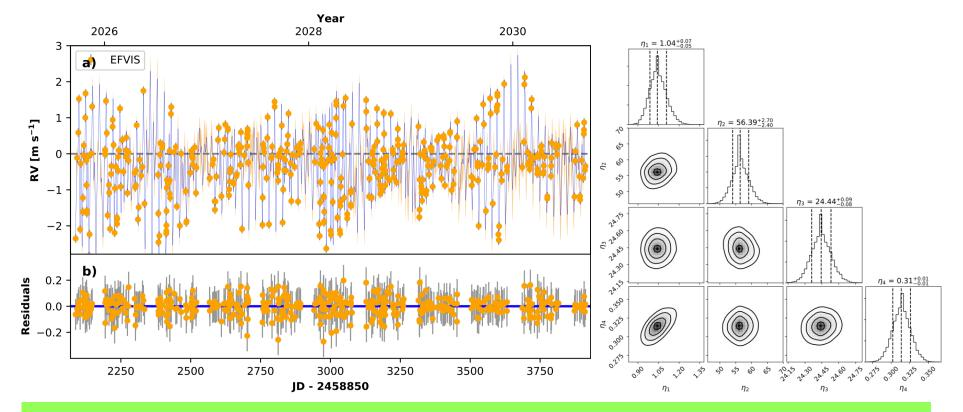
- Simultaneous RV color subtracts planet signal(s) completely!
- "Clean" measure of RVs due to chromatic activity!
- Needs modeling to go from RV color —> RV from activity
- To zeroth order, activity RV α RV color, so:
 - Isolated planet signal is still~RV Cx(RV color)



- Simultaneous RV color subtracts planet signal(s) completely!
- "Clean" measure of RVs due to chromatic activity!
- Needs modeling to go from RV color —> RV from activity
- To zeroth order, activity RV α RV color, so:
 - Isolated planet signal is still~RV Cx(RV color)

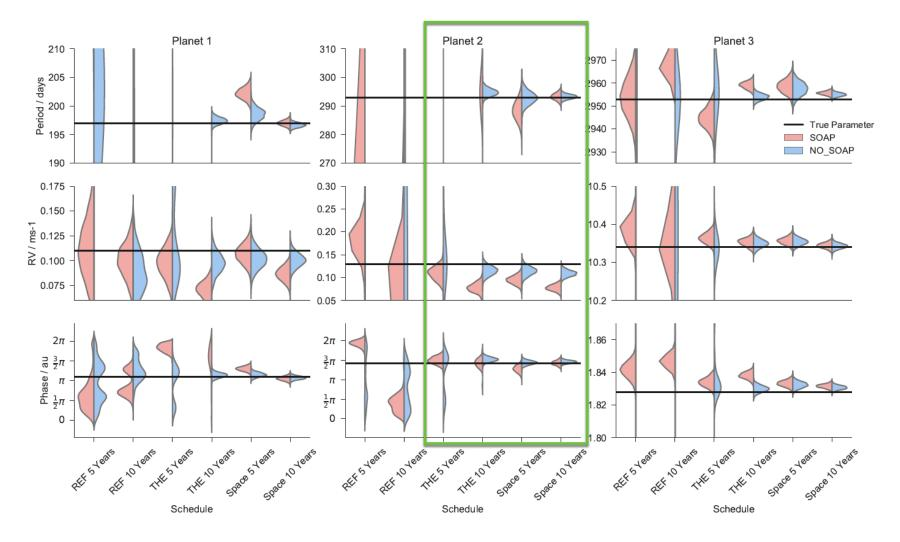






EarthFinder RV color achieves a 61% reduction in RV rms from stellar activity using only a simple linear-scaling model (e.g. no physics, limbdarkening and convective blue-shift wavelength dependence), better than the best results achieved from the ground to date, and it is not possible to get this precision on the RV color from the visible alone.

Cadence - Hall et al. 2018



Cadence

32

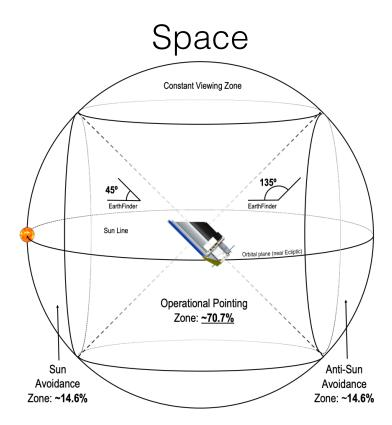
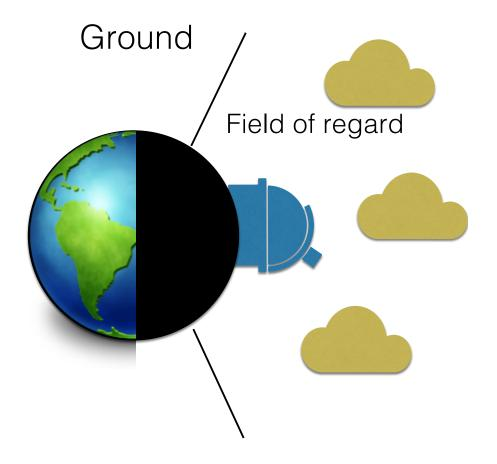
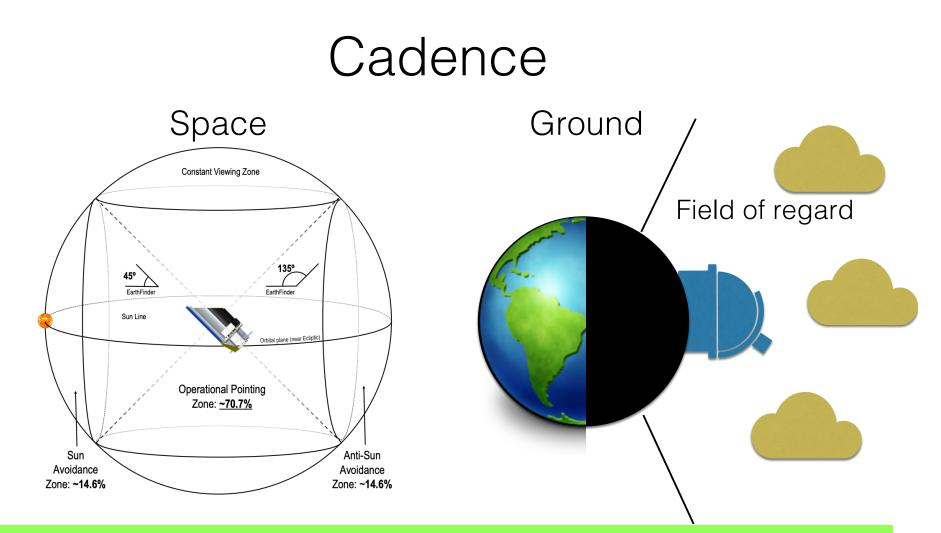


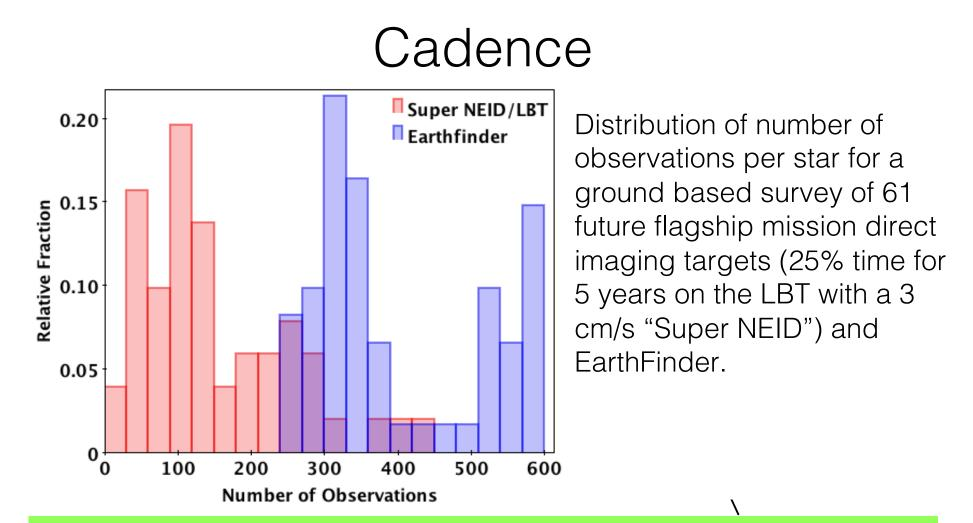
Figure from Bahaa Hamze

Two 3-6 month visibility windows per year (critical for 0.5-2 yr HZ orbital periods), no daytime (no 1 day aliases!) One ~3-6 month visibility window per year, minus daytime and minus weather

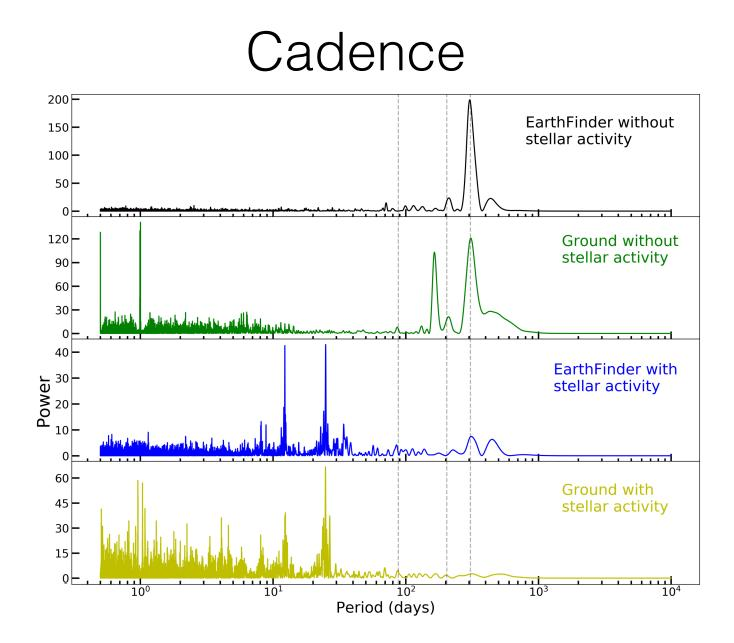




The little telescope that could: Due to loss of observing time on the ground due to daytime and weather, a 1.5-m telescope in space has the photon gathering power of a 3.5-m telescope on the ground. Add in efficiency gains from the diffraction-limited optics in space, and one achieves the equivalent of a 5-m telescope on the ground.

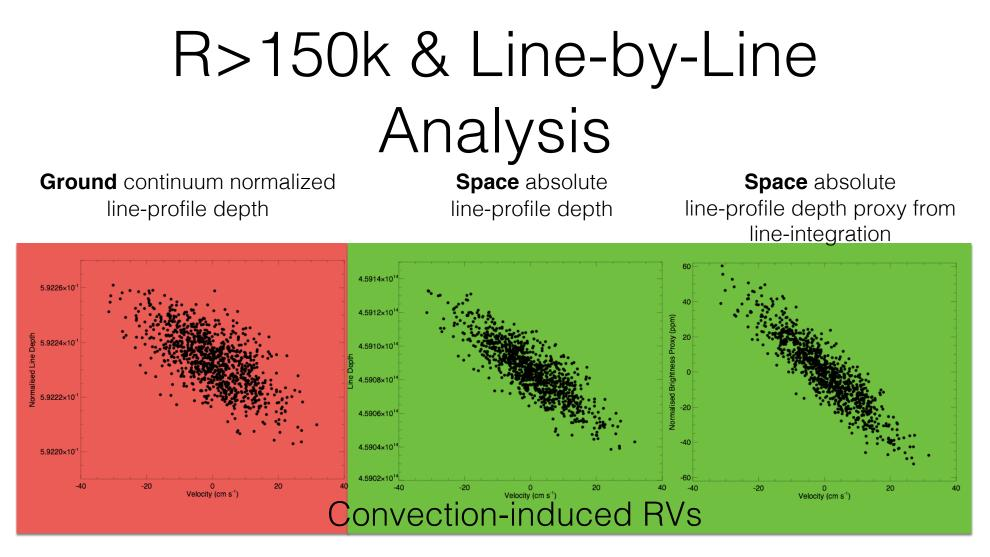


The little telescope that could: Due to loss of observing time on the ground due to daytime and weather, a 1.5-m telescope in space has the photon gathering power of a 3.5-m telescope on the ground. Add in efficiency gains from the diffraction-limited optics in space, and one achieves the equivalent of a 5-m telescope on the ground.



R>150k & Line-by-Line Analysis

- Line-by-line analysis has recently shown promise for mitigating activity w/ HARPS data:
 - Dumusque et al. (2018) 30% reduction in RV rms for Sun and Alpha Cen B
 - Lanza et al. (2018) 50% reduction in RV rms for one dozen solar-like stars
 - Wise et al. (2018) Line depth correlated with activity for optimal subsets of lines



Sun-as-a-star simulations of a magnetically quiet star with surface magnetoconvection (Cegla et al. 2019). Line-by-line analysis of activity is easier in space! From the ground, correlations of RVs with activity sensitive line parameters degrade due to the uncertainty in continuum normalizing spectra from variable atmospheric transmission and variable blaze functions.

EarthFinder Summary

We will learn a lot from the new RV spectrometers at the sub-m/s level from ESPRESSO, EXPRES and NEID over the coming 5 years

EarthFinder is a space-based 1.45-m observatory Probe mission concept

Extremely precise and stabilized high-resolution UV-VIS-NIR spectrograph

Findings

EarthFinder offers a unique combination of space advantages that aid in mitigating stellar activity: Uninterrupted wavelength coverage to isolate stellar activity

Uninterrupted cadence to improve statistical planet recovery eliminating diurnal and seasonal aliases

Diffraction limited provides extreme spectral resolution for line-by-line analysis and absolute continuum flux normalization

Activity from multiple scale-heights with UV coverage of Mg II lines

Telluric lines will limit RV precision from ground at 3 cm/s in the blue, 10 cm/s in the red, and 1 m/s in the NIR. If red or NIR velocities are needed to mitigate activity, it will not be possible to do from the ground.

Ancillary science cases:

Asteroseismology Water in the local Universe UV space capability He I 1 µm direct detection spectroscopy And more!

EarthFinder Summary

Recommendations:

Develop a national testbed (e.g. upgrade-able) diffraction-limited spectrograph facility with a target single measurement precision and long-term RV stability path towards 1 cm/s

Empirical >> simulation

EarthFinder will not fly without a ground-based pathfinder

demonstration first for our Sun and/or a small subset of nearby stars

Investment in frequency comb technology development for wavelength calibration (such as micro resonator & EOM combs)

Investment in detector characterization

Many detector error terms in the RV error budget crop up at the ${\sim}5$ cm/s level

Foster new collaboration with NASA Heliophysics

Possible balloon and SmallSAT demonstrations opportunities

Aligned with NAS Exoplanet Science Strategy recommendations

These efforts will benefit ground-based RV efforts at the same time as prepping for EarthFinder