
An Overview of Exoplanet Astrobiology

Victoria Meadows (University of Washington/NExSS) and the VPL Team



What is Astrobiology?

The study of the origin, evolution, distribution and future of life in the Universe.


Astrobiology is an interdisciplinary "system science", and encompasses studies of interactions between physical, chemical, biological, geological, planetary, and astrophysical systems as they relate to understanding:

- how a planet develops and maintains habitability
- how an environment transforms from non-living to living
- how life and its host environment coevolve, and
- how life impacts its environment in potentially measurable ways.

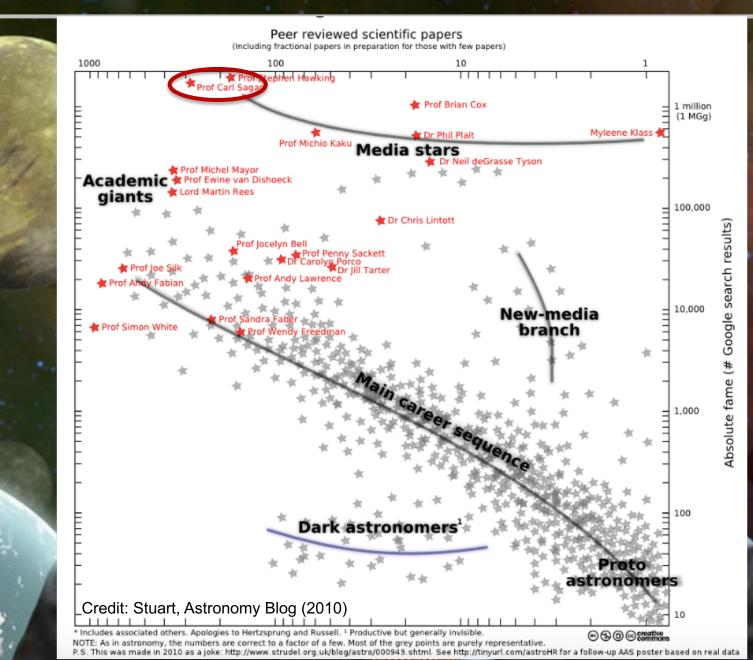
Studies of the Sun, Earth and other Solar System planets can inform the search for life on exoplanets.

National Geographic

Thank you Carl!



The Hertzsprung-Russell Diagram...of Astronomers



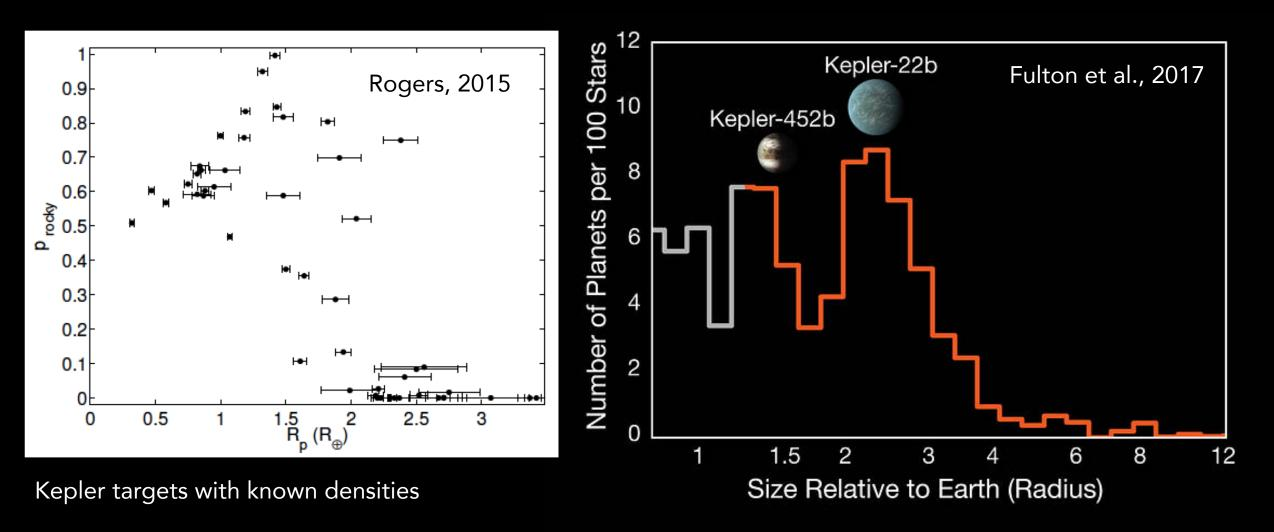
How do we identify a planet that is more likely to support life?

Simplistic answer: Find a terrestrial planet in the habitable zone

> Terrestrial planets, with a rocky surface, are more likely to support liquid surface water, which increases the chance of habitability and life


Credit: PHL @ UPR Arecibo/ESA/NASA

Evidence for an exoplanet terrestrial class



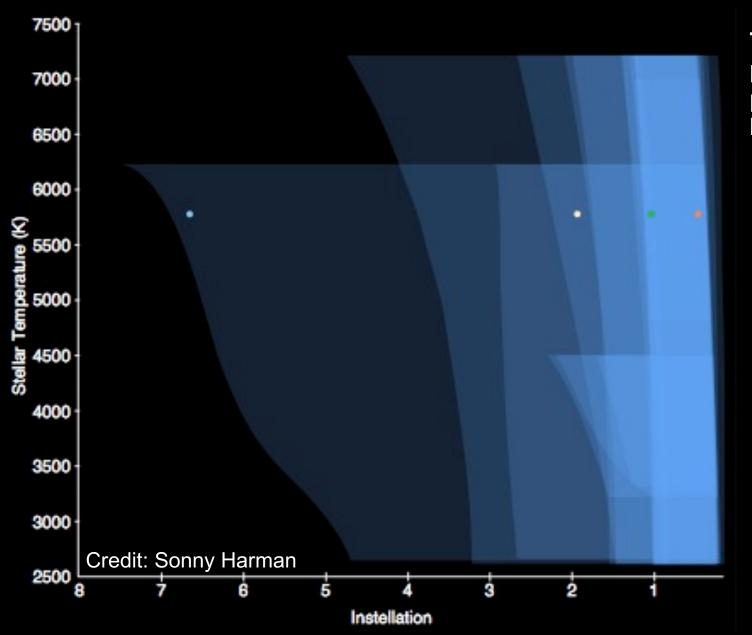
Planets with R < 1.5 REarth are more likely to be terrestrial, and appear to be a distinct population

"That region around a star in which an Earth-like planet can maintain liquid water on its surface" (Kasting et al., 1993).



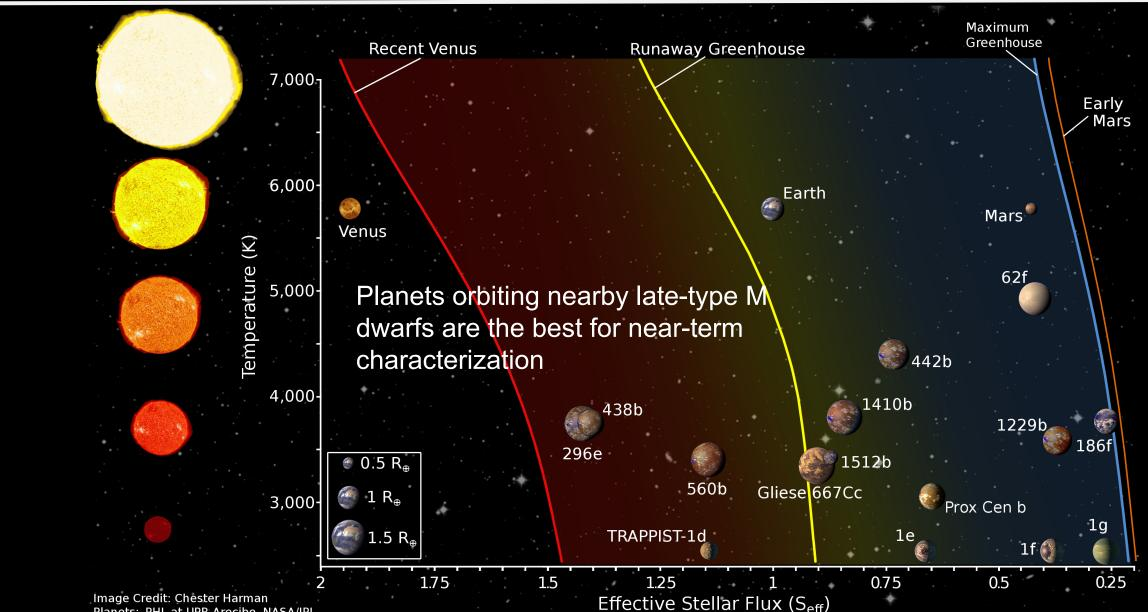
Translation: That region around a star where life's requirements are most likely to be met, and be detectable

The Habitable Zone



Think of the Habitable Zone more as a probability density for habitability---a place to start the search--- rather than a benediction.

Habitable Zone, terrestrial-sized planets have been discovered



Planets: PHL at UPR Arecibo, NASA/IP

But these HZ planets are not necessarily habitable...



| TRAPPIST-1 | b | с | d | е | f | g | h | | |
|---------------------------|-----|-----|-----|-----|-----------------------|-----|-----|--|--|
| Aqua planet, clear | | | | 279 | $T_s = 237-689K$ | | | | |
| Aqua planet, cloudy 1 bar | | | | 282 | $I_{s} = 237 - 003 K$ | | | | |
| O2, desiccated 10 bar | 406 | 343 | 284 | 244 | 208 | 183 | 152 | | |
| O2, desiccated 100 bar | 386 | 329 | 273 | 237 | 201 | 180 | 153 | | |
| O2, outgassing 10 bar | 560 | 438 | 343 | 271 | 225 | 200 | 166 | | |
| O2, outgassing 100 bar | 556 | 476 | 407 | 314 | 261 | 201 | 163 | | |
| Venus, cloudy 10 bar | 616 | 398 | 304 | 263 | 243 | 200 | | | |
| Venus, clear 10 bar | 714 | 633 | 593 | 496 | 407 | 336 | 259 | | |
| Venus, cloudy 92 bar | | 779 | 634 | 551 | 527 | 491 | 398 | | |
| Venus, clear 92 bar | 927 | 816 | 743 | 689 | 642 | 572 | 465 | | |
| | | | | | | | | | |

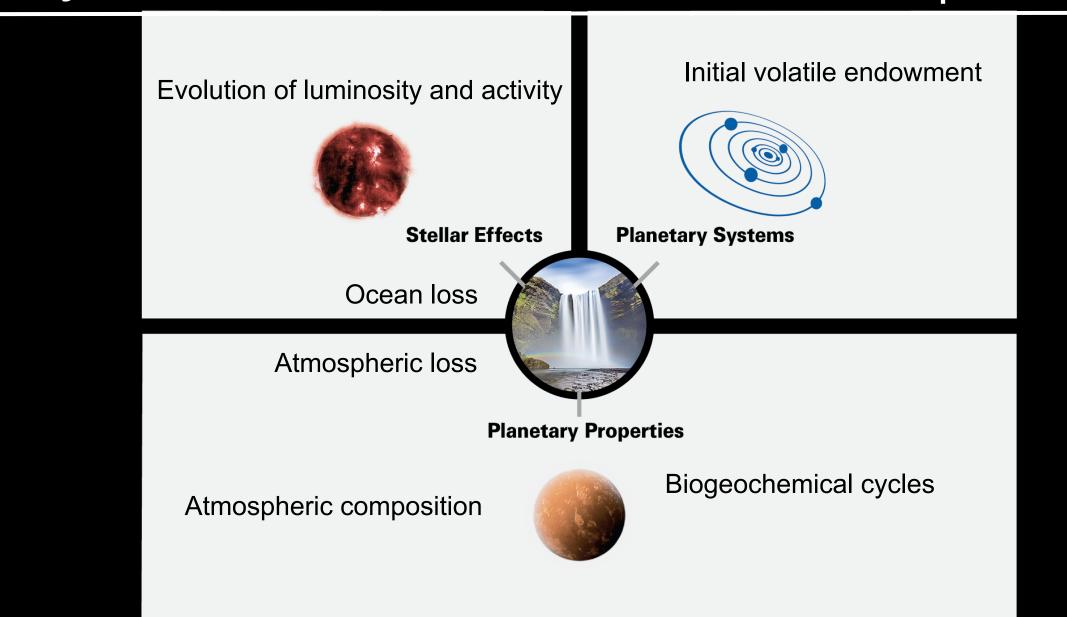
Evolution affects composition, and composition affects climate!

Lincowski et al., 2018

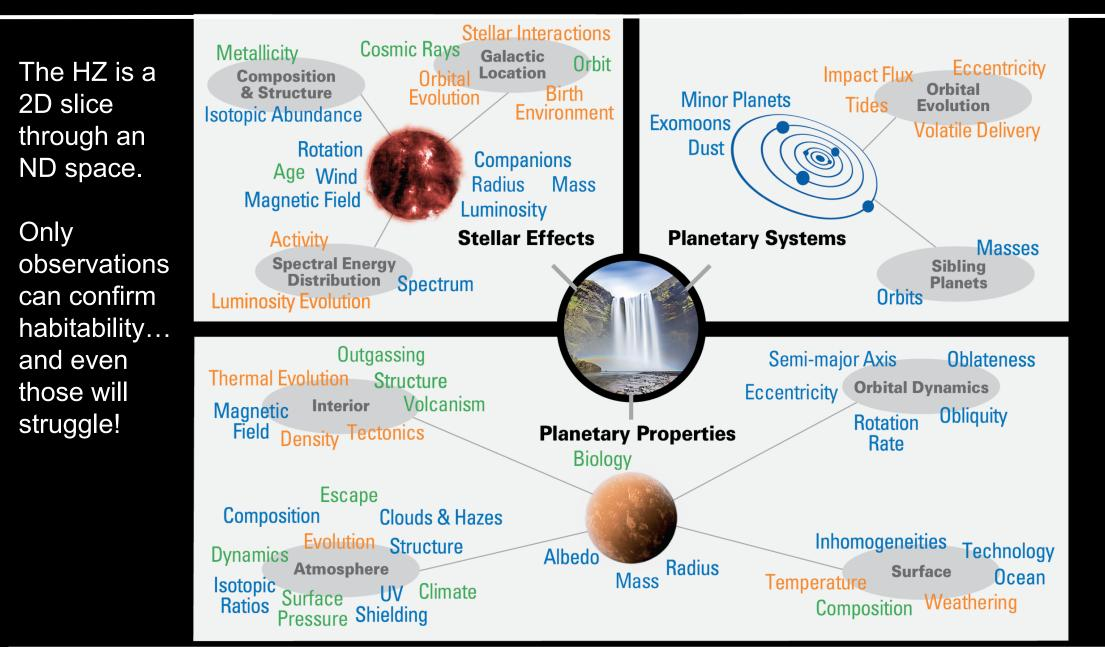
Many Factors Affect Whether a Planet Has Liquid Water



Many Factors Affect Whether a Planet Has Liquid Water



Many, Many Factors.....



Exoplanet terrestrials will likely be very diverse

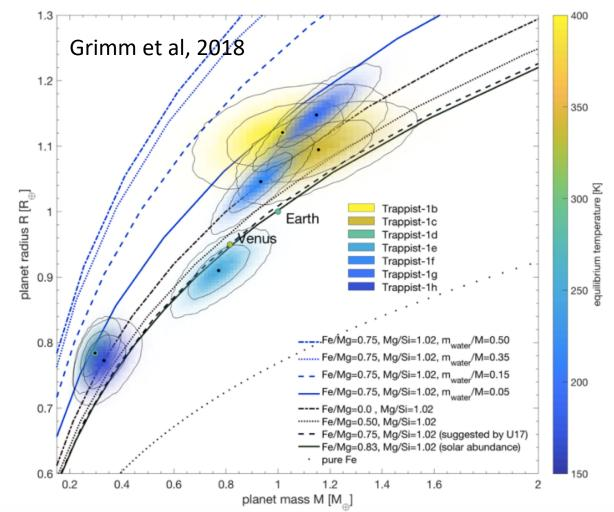


- Environments will depend on planetary formation and migration processes, interior outgassing composition and history, and the history of planetary and stellar interactions, including geochemistry, atmospheric loss and photochemistry.
- Terrestrial exoplanets will likely support secondary atmospheres that form via outgassing and/or volatile delivery, after the primordial H₂dominated atmosphere is lost.
- Initial composition, and subsequent stellar, surface, interior and atmospheric evolution will affect the atmospheric composition and aerosols that we see.

Formation and Migration May Form Volatile-Rich Terrestrials



- TRAPPIST-1's long resonant chain suggests migration from more distant birth orbits (Luger et al., 2017).
- TRAPPIST-1 planets may also have lower densities than SS terrestrials (Grimm et al., 2018; although an update is coming soon!).
- Both observations suggest that the TRAPPIST-1 planets may be more volatile rich than Solar System terrestrials (Luger et al., 2017; Gillon et al., 2017).

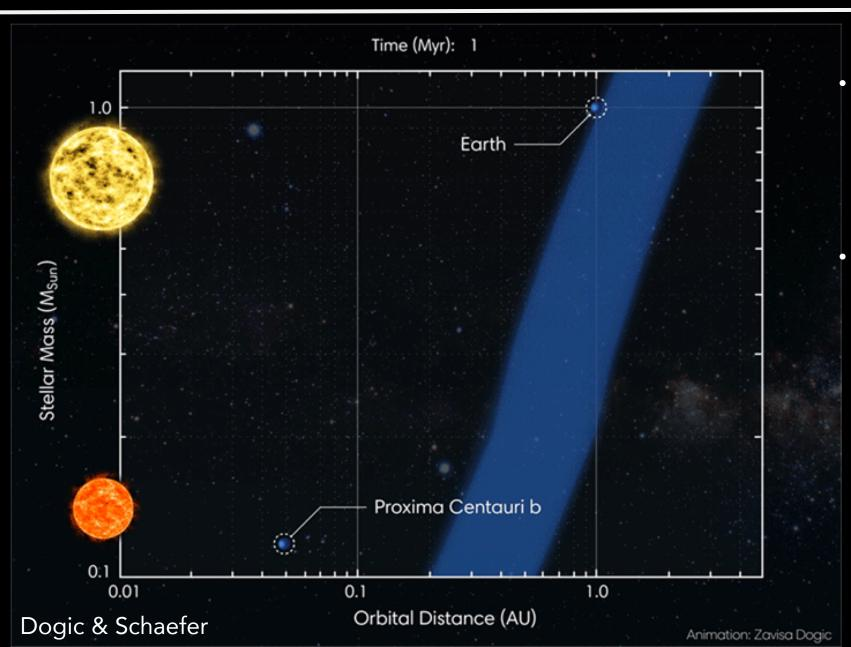


Terrestrials Experience Stellar, Geological and Atmospheric Evolution (vpl



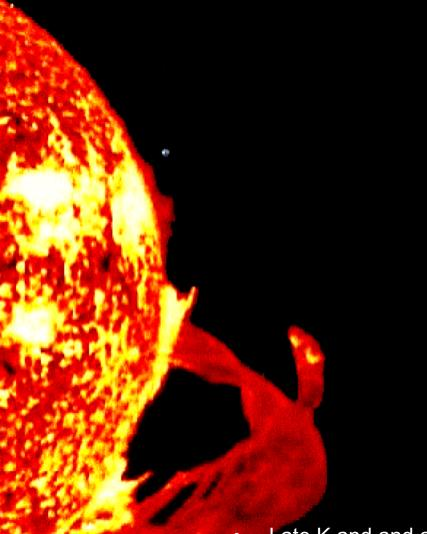
volatile-loss process than that experienced by Venus (Schaeffer et al., 2016).

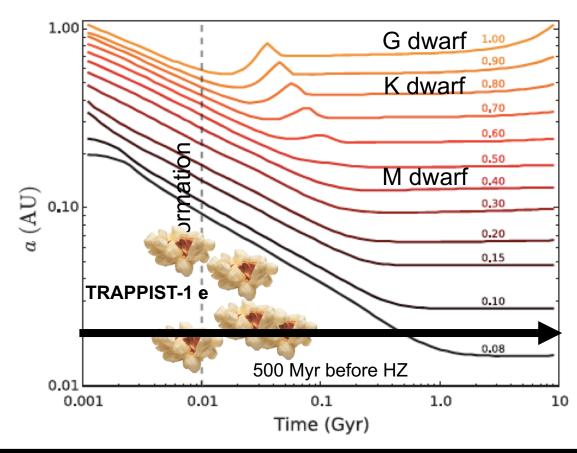
M Dwarf terrestrials likely undergo very different evolution to the Earth



- Earth has remained within the CHZ, but Proxima Centauri b spent its first 170Myrs closer to the star than the conservative HZ. (Barnes et al., 2016; Meadows et al., 2018)
- To understand evolutionary processes and terrestrial diversity we need to study planets orbiting stars of different spectral type.

M Dwarf terrestrials likely undergo very different evolution to the Earth

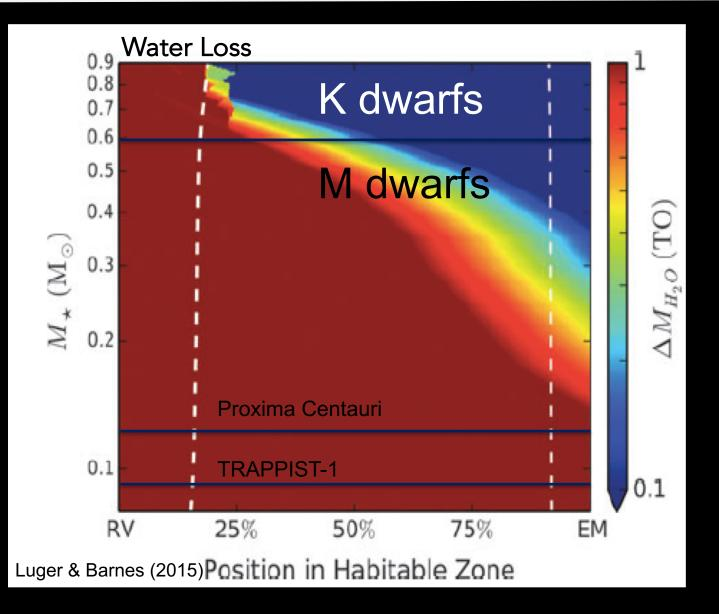




Luger and Barnes, 2015 (see also Bolmont et al., 2016, Bourrier et al., 2017)

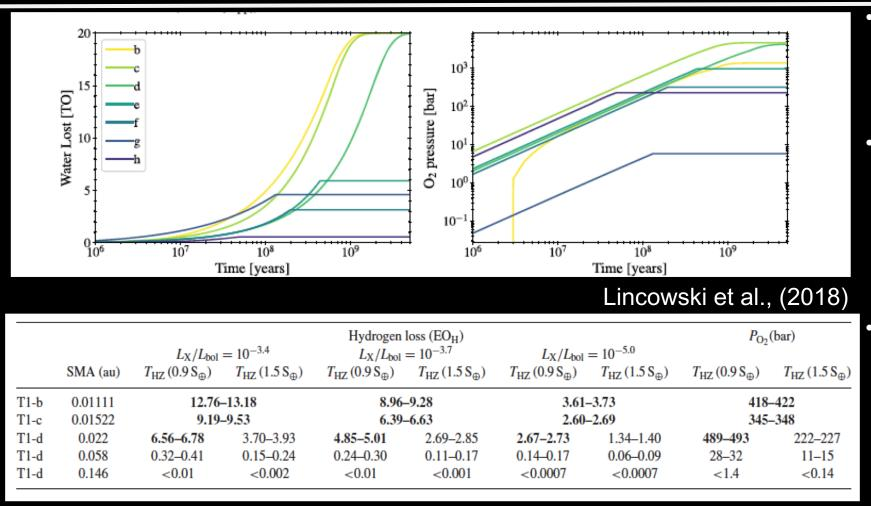
- Late K and and all M dwarfs undergo a significant super-luminous phase as they contract
- Any planet that forms in what will become the main sequence habitable zone of these stars can be subjected to very high levels of radiation for up to a Gyr which will likely severely modify the atmosphere.

M Dwarf Terrestrials May Experience Early Ocean Loss



- Planets orbiting late-type M dwarfs may lose the equivalent of many 10s of oceans during the PMS phase.
- When an Earth's ocean of water is photolyzed, it can generate ~250 bars of O₂.

Early Ocean Loss May Generate an O₂ atmosphere



- The TRAPPIST-1 planets may have lost >20 to less than an Earth ocean of water.
- Ocean loss (Ramirez & Kaltenegger, 2014; Tian, 2015) may *generate* a potentially massive O₂ atmosphere (Luger & Barnes, 2015).

O₂ loss mechanisms: magma ocean, crustal oxidation, or atmospheric escape (e.g. Schaefer et al., 2016; 2017, Wordsworth et al., 2018)

How much ocean-loss-generated O_2 can be retained is a key open question that could soon be tested observationally for TRAPPIST-1 using JWST.

Bolmont et al.,2016

Wheatley results (T-1 conference) also seem comparable: 27 – 0.74 TOE
Selsis cautions us that complex physics and chemistry needed.

Atmospheric Loss

- May strip an atmosphere
- May change the composition of the atmosphere
- Is balanced by volatile delivery from outgassing or impactors.

• Mars and Venus could help us understand these processes.

Evolutionary Processes Could Generate Uninhabitable HZ Planets




If Venuses were created during the ocean loss process for TRAPPIST-1, they could extend through the entire HZ.

| | | | | A BOSS | | | | |
|---|--|---------|---------|-----------|------------------------------|-----|-----|-----|
| | | b | С | d | е | f | g | h |
| A | Aqua planet, clear qua planet, cloudy 1 bar | Surface | Tempera | ature (K) | 279 Habitable Zone 282 | | | |
| | O2, desiccated 10 bar | 406 | 343 | 284 | 244 | 208 | 183 | 152 |
| | O2, desiccated 100 bar | 386 | 329 | 273 | 237 | 201 | 180 | 153 |
| | O2, outgassing 10 bar | 560 | 438 | 343 | 271 | 225 | 200 | 166 |
| | O2, outgassing 100 bar | 556 | 476 | 407 | 314 | 261 | 201 | 163 |
| | Venus, cloudy 10 bar | | 616 | 398 | 304 | 263 | 243 | 200 |
| | Venus, clear 10 bar | 714 | 633 | 593 | 496 | 407 | 336 | 259 |
| | Venus, cloudy 92 bar | | 779 | 634 | 551 | 527 | 491 | 398 |
| | Venus, clear 92 bar | 927 | 816 | 743 | 689 | 642 | 572 | 465 |
| | | | | | | | | |

Lincowski et al., (2018)




Plausible atmospheres for M dwarf terrestrial planets could be O_2 -rich \rightarrow CO₂-rich, as O_2 sequestered and CO₂ outgassed/released (Venus).

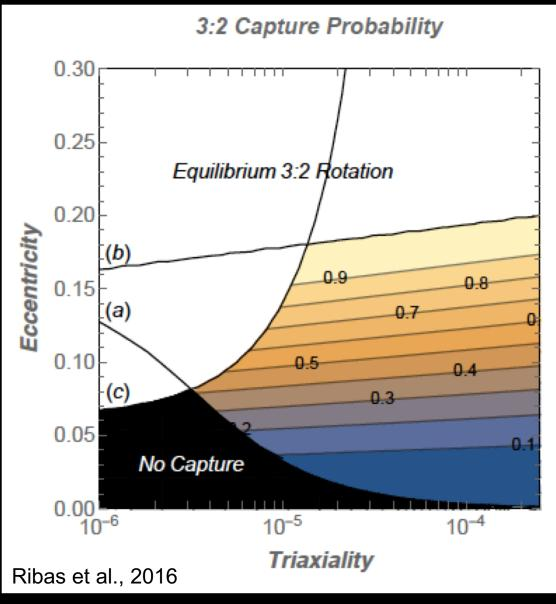


Volatile-rich terrestrials may also outgas abundant H_2O , CH_4 and NH_3 , resulting in a temperate Titan/waterworld.

Tidal locking can produce spin-orbit resonances

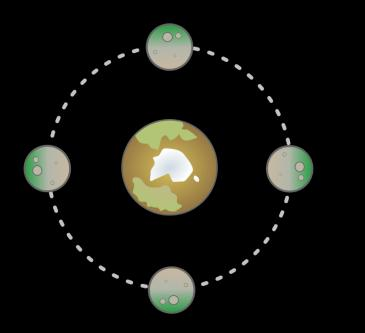
- 1:1 Synchronously rotating. The planet shows the same face to the star at all times.
- 3:2 Like Mercury, 3 rotations for every 2 orbits around the star. All parts of the planet get exposed to starlight. This state needs eccentricity
 often maintained by a sibling planet.





Synchronous rotation may collapse the atmosphere

- If a planet's atmosphere is thin, it may not be able to transfer heat from the dayside to the nightside of a synchronously rotating planet.
- If the nightside gets cold enough, it can freeze the atmosphere out on the surface!
- But in many cases, it probably doesn't (Turbet et al., 2016), especially of ocean heat transport is taken into account (Hu & Yang, 2014).



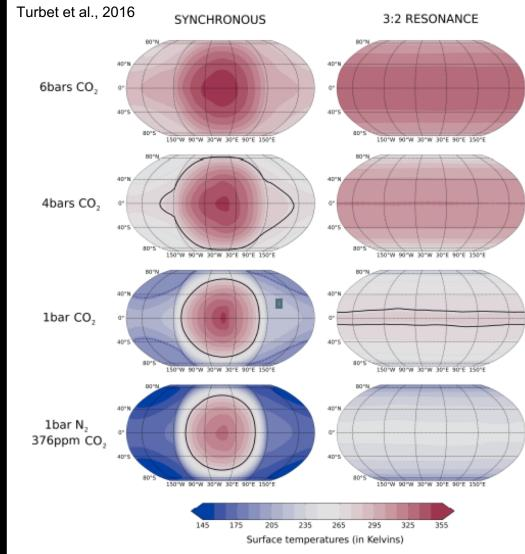


Fig. 3. Biennal mean surface temperatures of completely dry atmospheres, for 2 orbital configurations (synchronous and 3:2 orbital resonance) and 4 atmospheric compositions and pressures (6 bars of pure CO_2 , 4 bars of pure CO_2 , 1 bar of pure CO_2 and 1 bar of $N_2 + 376$ ppm of $CO_2 - Earth-like atmosphere)$. The solid black line contour corresponds to the 273.15 K isotherm; the dashed blue line contour indicates the regions where the atmospheric CO_2 (synchronous) simulation is not stable in the long term since CO_2 would collapse at the two cold points.

However....Many M Dwarf Planets Are in Close-packed, Multi-planet Systems

• Multi-planet systems will perturb each other and may avoid synchronous rotation (Ribas et al., 2016; Barnes et al., 2018)



The importance of the stellar spectrum

0.20

 10^{4}

 10^{3}

10²

 10^{1}

 10^{0}

 10^{-1}

 10^{-2}

 10^{-3}

 10^{-4}

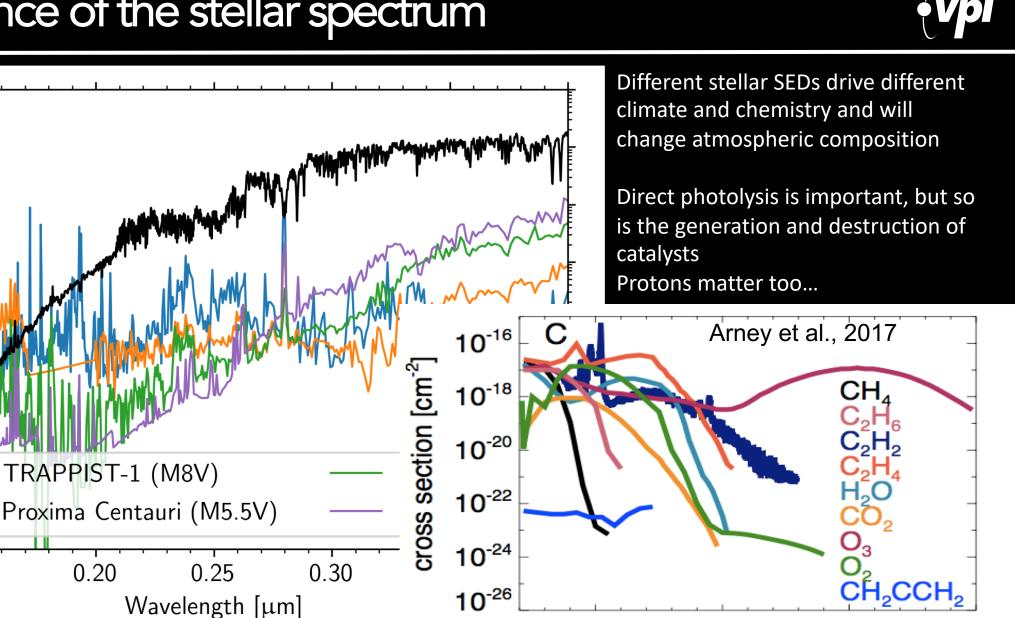
0.10

0.15

S ⊕

1

Flux [W/m²/ μ m] at



150

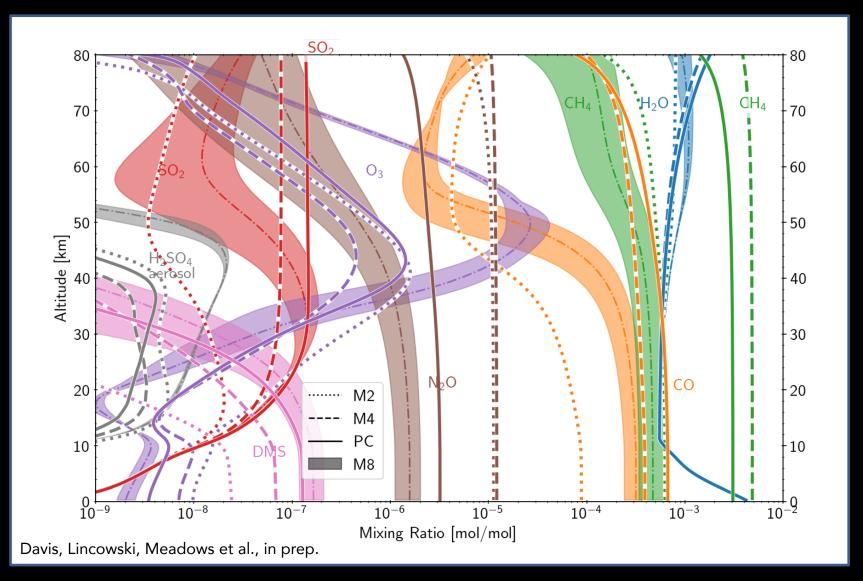
200

wavelength [nm]

250

300

The stellar spectrum drives photochemistry, modifies composition



 CH_4 , N_2O and O_3 are strongly affected (and all are biosignatures)

Ly α can directly photolyze CH₄. Photolysis of water vapor ultimately produces catalysts that also destroy CH₄.

N₂O is directly photolyzed

There Are Two Paths to Search for Life on Exoplanets

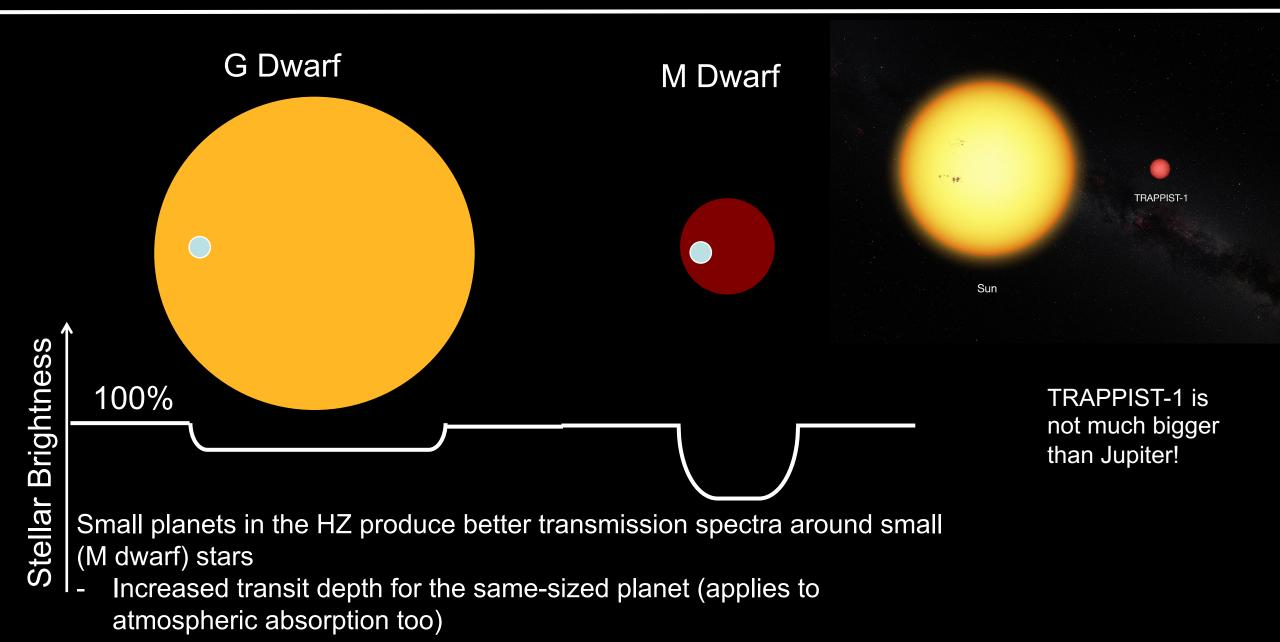
The M Dwarf Opportunity

 Study HZ terrestrials orbiting M dwarfs in the near-term (5-10 years) using transmission spectroscopy with JWST and large ground-based telescopes.

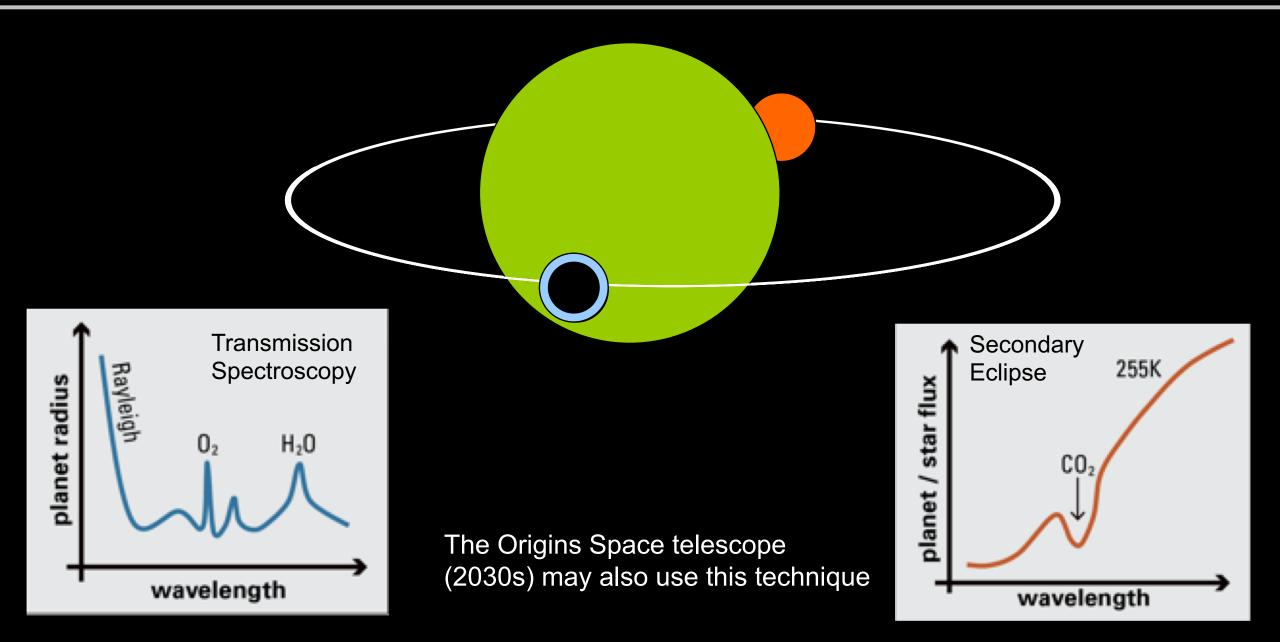
Terrestrials Orbiting Sun-like Stars

 Study HZ terrestrials orbiting more sun-like stars in the longer term (10-30 years) using direct imaging mapping and spectroscopy with large aperture space-based telescopes.

We will get the opportunity to observe M dwarf HZ terrestrials first



In the near term, JWST will probe the atmospheres of terrestrial exoplanets



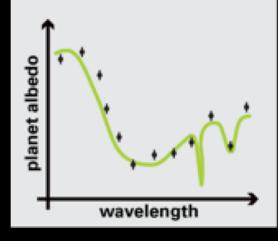
The thin blue line



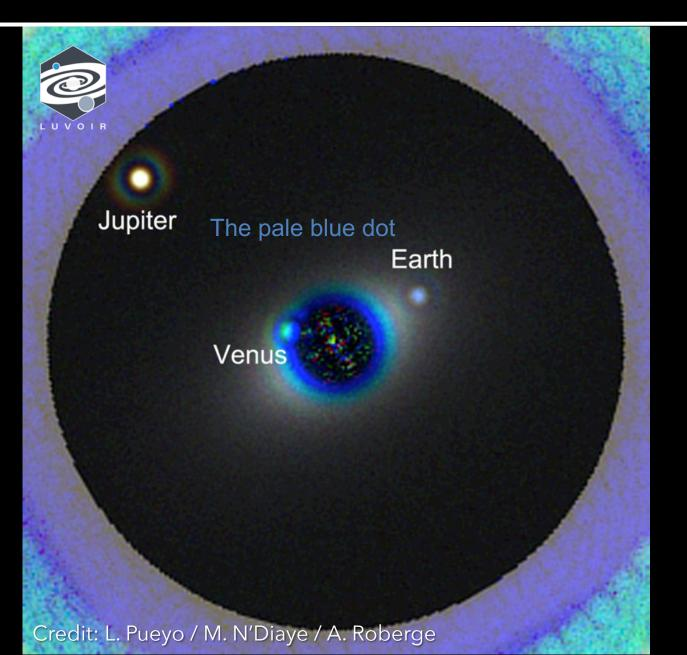
Further in the future, large telescopes may study FGK(M) HZ terrestrials

Direct Imaging

- Atmospheric gases & thermal structure
- Surface albedo



- UV-NIR from space (HabEx/LUVOIR),
- MIR thermal wavelengths from the ground (ELT/METIS).



Transmission, Direct Imaging, and Astrobiology



Jupiter

Transmission

- Unlikely to probe the near-surface atmosphere
- No information on the planetary surface
- Sensitive to higher altitude trace gases
- Biosignatures must survive at higher altitudes.

Venus

Direct Imaging:

- Access to a terrestrial planet's deep atmosphere and surface
- Improved habitability assessment for the surface environment
 Allows improved access to near-surface biosignatures

Earth

Searching for Habitability and Life

Does it have an atmosphere? What is the nature of its atmosphere? Does it have an ocean? Are there signs of life?

Does it have an atmosphere?



Atmosphere detection is likely straightforward

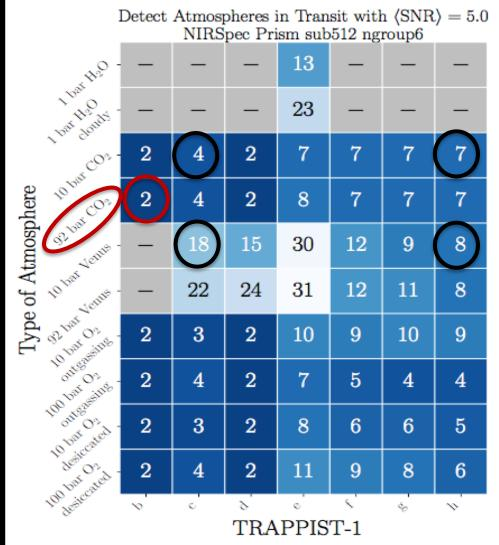
Morley, Kreidberg et al., 2018 for NIRSPEC G235M

Table 1. Number of transits or eclipses required to detect a Venus-like atmosphere^a

| Planet | Emission | Emission | Emission | Transmission | Transmission | Transmission |
|-------------|-------------|-------------|--------------|--------------|--------------|--------------|
| | P = 0.1 bar | P = 1.0 bar | P = 10.0 bar | P = 0.01 bar | P = 0.1 bar | P = 1.0 bar |
| TRAPPIST-1b | 6 (11) | 9 (18) | 17 (30) | 23 (89) | 11 (40) | 6 (21) |
| TRAPPIST-1c | 19 (37) | 29 (58) | 48 (92) | - | 73 (50) | 36 (25) |
| TRAPPIST-1d | - | _ | - | 59 (-) | 25 (46) | 13 (24) |
| TRAPPIST-1e | - | _ | - | 15 (-) | 6 (66) | 4 (71) |
| TRAPPIST-1f | _ | _ | - | 73 (–) | 27 (92) | 17 (54) |
| TRAPPIST-1g | _ | _ | - | 36 (-) | 15 () | 10 (76) |
| TRAPPIST-1h | _ | _ | _ | 16 (-) | 6 (90) | 4 (56) |
| GJ 1132b | 2 (2) | 2 (3) | 3 (6) | 27 (38) | 13 (20) | 11 (13) |
| LHS 1140b | - | _ | _ | _ | - (96) | - (64) |

^{*a*} The detection criteria are (1) for transmission spectra, the simulated data must rule out a flat line at 5σ confidence on average, and (2) for emission spectra, the band-integrated secondary eclipse must be detected at 25σ . We base our calculations on models with a Venusian composition, zero albedo, and planet mass equal to the measured values from TTVs or RVs. For the case in parentheses, we use an albedo of 0.3 and planet mass predicted by the theoretical mass/radius relation. The – mark denotes cases where over 100 transits or eclipses are needed.

- A high molecular-weight atmosphere may be detected in as little as 2 transits. This will largely be driven by CO₂ features.
- Clouds increase integration times for interior planets



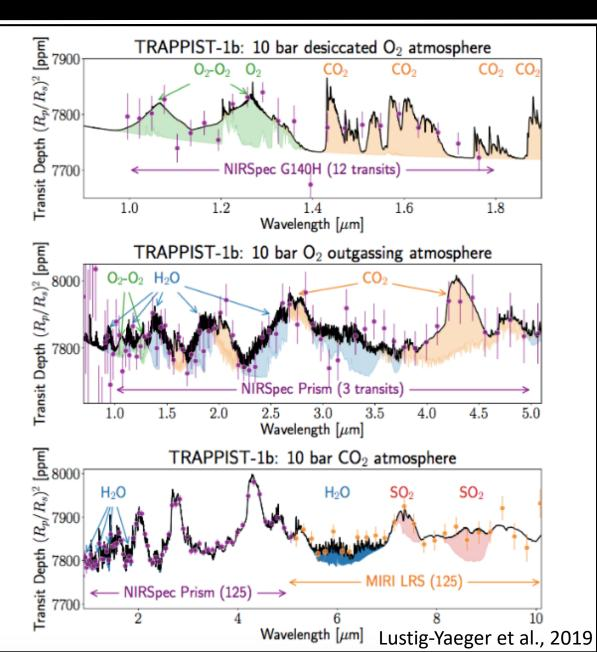
Lustig-Yaeger et al., 2019

What is the nature of that atmosphere?



Possible limited characterization of planetary atmospheres





 CO_2 , H_2O , O_3 , O_2 - O_2 may be detectable in the atmosphere of TRAPPIST-1 b in relatively few transits (3-12)

To assess this planet's evolutionary state:

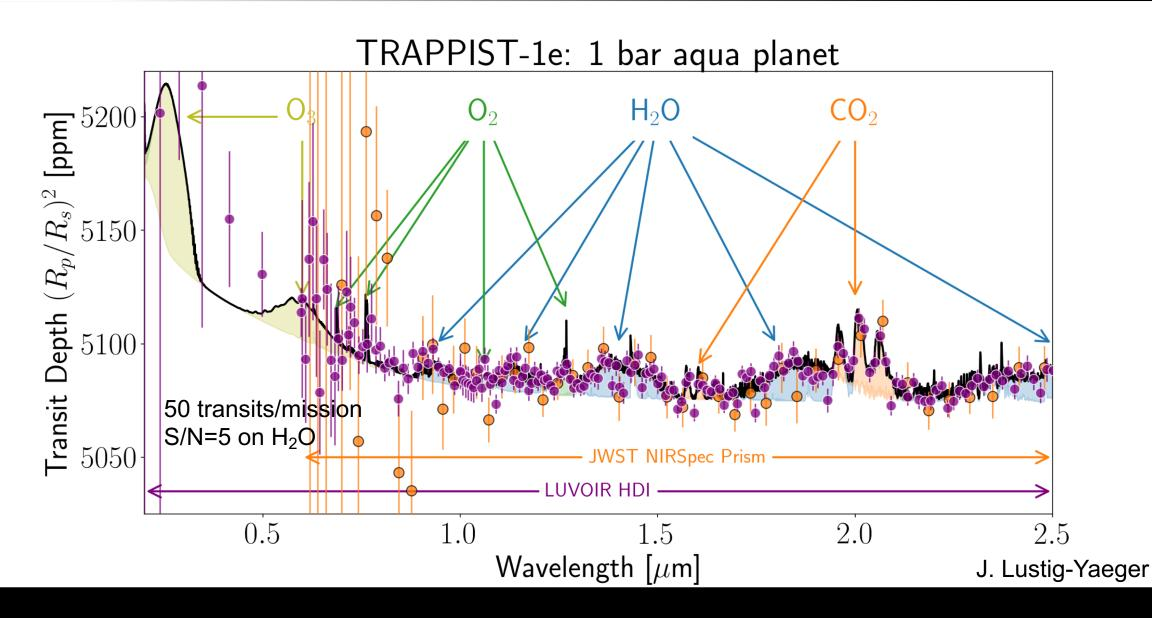
1. detect a planetary atmosphere via CO₂ absorption (>2 transits)

2. detect or rule out a post-runaway oxygendominated atmosphere via O_2 - O_2 CIA or O_3 absorption (> 12 transits) NB: This is an observational test of the HZ concept.

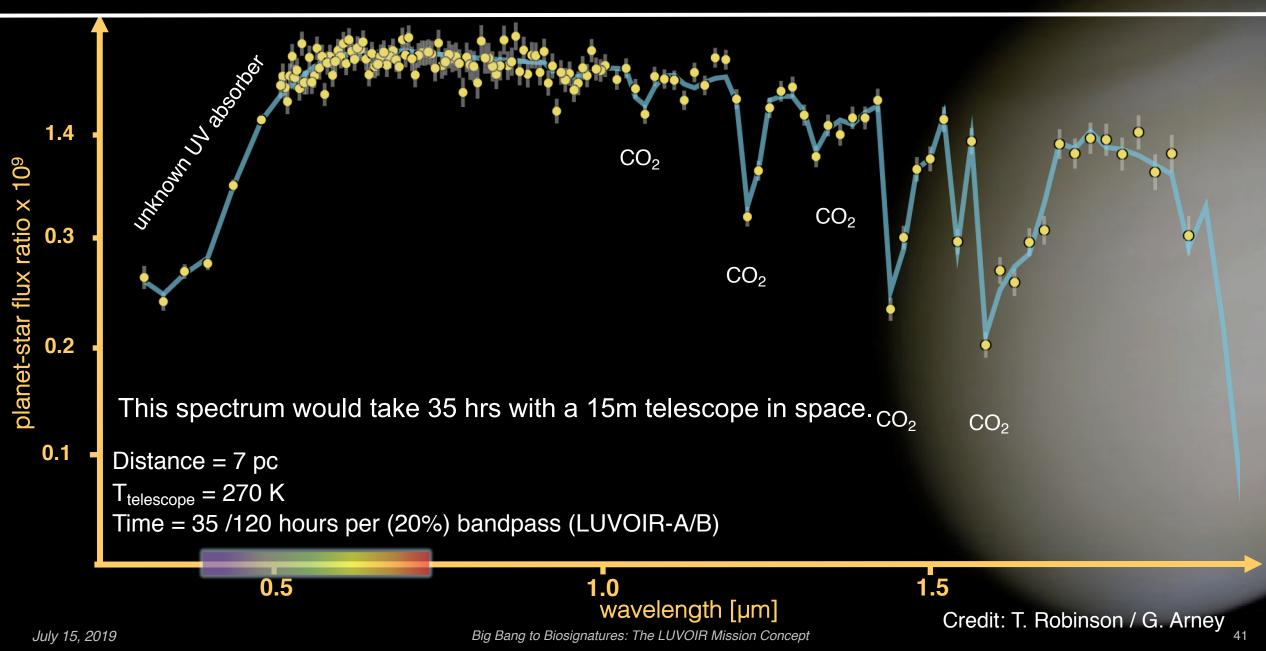
3. constrain outgassing from the interior and potential habitability via the H_2O abundance and presence of SO_2 (> 125 transits)

LUVOIR Transmission Spectroscopy





Exo-Venus seen with a LUVOIR direct imaging mission

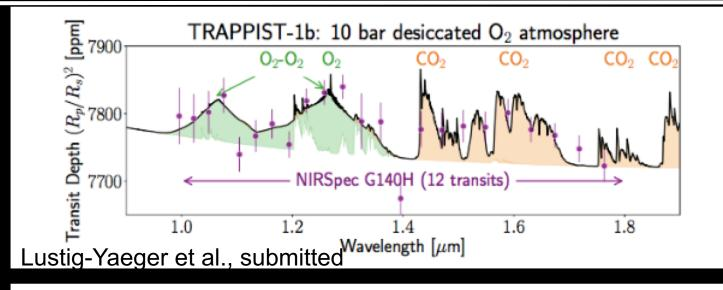


Does it have an ocean?

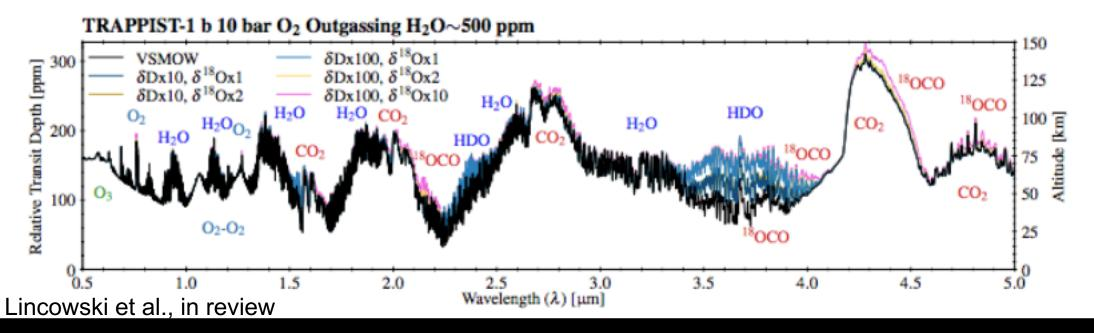
Can we detect surface temperature and pressure? Can we constrain climate models with atmospheric composition? Does it lack water soluble gases in the atmosphere? Can we detect surface liquid water?

Does it have an ocean?



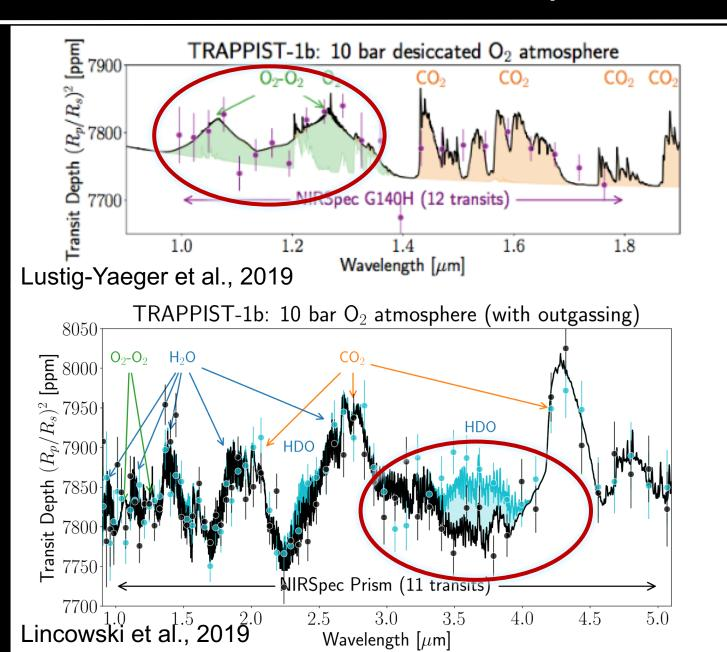


- With JWST, detecting signs of ocean loss may be easier than signs of a present ocean.
- Ocean loss can be revealed via O₂-O₂ and even HDO to attempt to determine D/H ratio.
- May detect HDO in as few as 10 transits



We may be able to identify past ocean loss with JWST

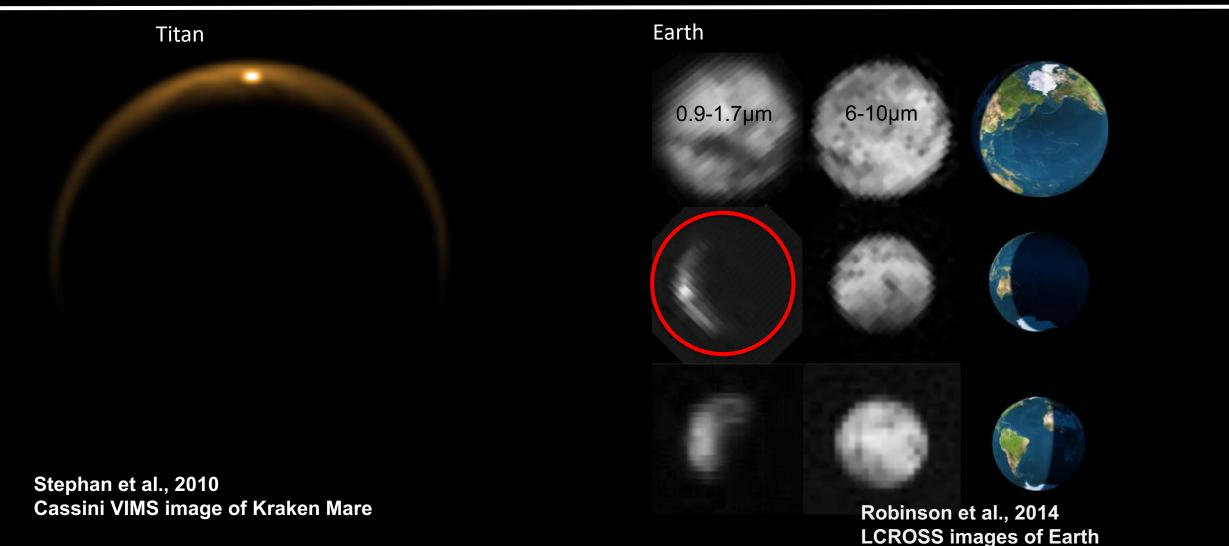




- With JWST, detecting signs of ocean loss may be easier than signs of a present ocean.
- Ocean loss can be revealed via O₂-O₂ and even HDO to attempt to determine D/H ratio.
- If we see D/H fractionation, it may indicate that an ocean is not present.
- May detect HDO in as few as 10 transits (Lincowski et al., 2019).

Does It Have an Ocean? Solar System Direct Imaging

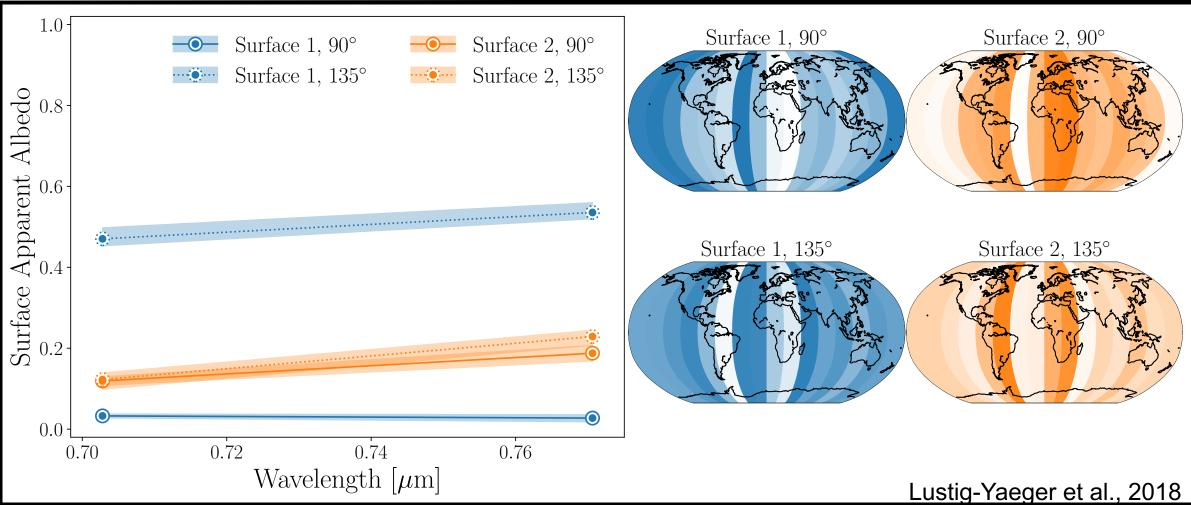




Ocean glint at NIR wavelengths will **not** be possible for Proxima Cen b with JWST (Meadows et al., 2018b) Ocean glint will be possible for some targets with future direct imaging missions such as LUVOIR (Lustig-Yaeger et al., 2018).

Exoplanet Temporal Sampling and Ocean Mapping





- Time-resolved (1hr), multi-wavelength direct imaging observations map and identify surfaces that change reflectivity behavior with phase more sensitive for ocean detection.
- We can do this while acquiring a long-duration spectrum on a target.
- The presence of an ocean can also be important for disequilibrium biosignature interpretation.

Are there signs of life?



Biosignatures: Life's Global Impact

A planetary biosignature is a way that life has globally modified its environment in a potentially detectable way.

Criteria for Identifying Biosignatures

1. Reliability

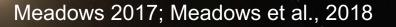
Is it/could it be produced by life? Is it less likely to be produced by planetary processes such as geology and photochemistry?

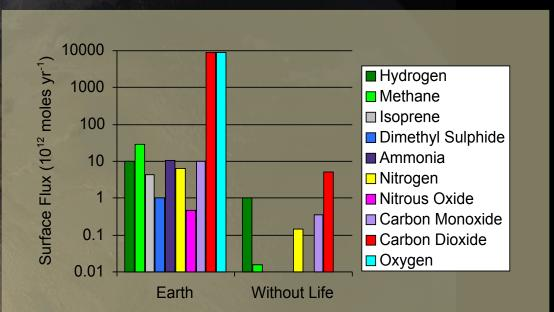
2. Survivability

Does it avoid the normal sinks in a planetary environment: destruction by photochemistry, reaction with volcanic gases, reaction with the surface, dissolving in an ocean?

3. Detectability

Does it build up to detectable levels? Is it detectable using likely observing modes? Is it active in the observed wavelength region and is it clear of overlap with other common planetary species?





Tim Lenton, Nature, 1998

Biosignatures MUST be interpreted in the context of their environment

Old Think Detect O₂ in an exoplanet atmosphere Collect Nobel Prize

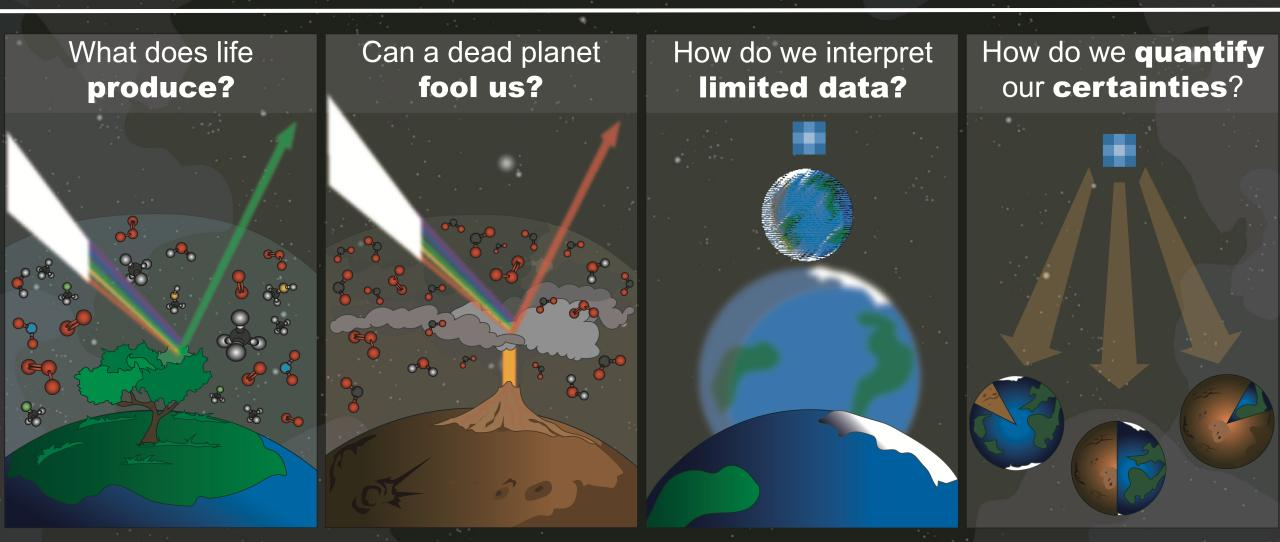
New Think

It's a *little* more complicated than that... Environmental context is key

 How do we discover new potential biosignatures - especially those with higher probabilities of detection?

How do we increase our confidence in the interpretation of the candidates we do have?

A Comprehensive Framework for Biosignature Assessment



(Kiang et al., 2018; Schwieterman et al., 2018; Meadows et al., 2018; Catling et al., 2018; Walker et al., 2018; Fujii et al., 2018)

Classic Biosignatures: Atmospheric Disequilibrium

- Surface fluxes of gases that change atmospheric composition or drive disequilibria (e.g. Hitchcock & Lovelock, 1965; Krissansen-Totton et al., 2016)
- NB: The disequilibrium is not necessarily the biosignature, the inferred surface flux is the biosignature.
- Does that surface flux exceed the rate for abiotic processes?

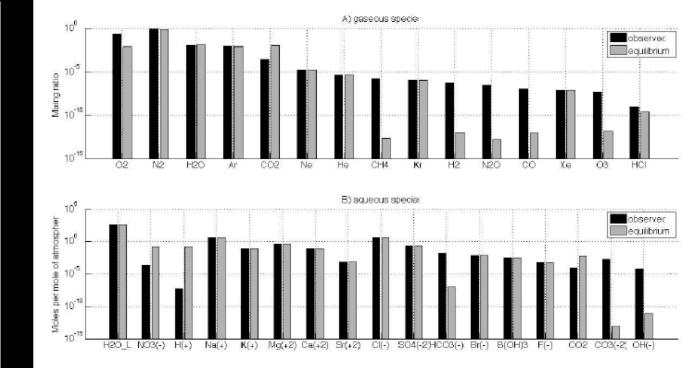
| TABLE 1 | Constituents of the | e Earth's atmo ratios) | sphere (volu | ume mixing | |
|------------------|---|----------------------------|---|---------------------|--|
| Molecule | Standard abundance (ground-truth Earth) | Galileo value* | Thermodynamic equilibrium value Estimate 1 ⁺ Estimate 2 [‡] | | |
| N ₂ | 0.78 | | 0.7 | 78 | |
| 02 | 0.21 | 0.19 ± 0.05 | 0.2 | 0.21§ | |
| H ₂ O | 0.03-0.001 | 0.01-0.001 | 0.03-0.001 | | |
| Ar | 9×10 ⁻³ | | 9×10 ⁻³ | | |
| CO2 | 3.5×10^{-4} | $5 \pm 2.5 \times 10^{-4}$ | 3.5 × 10 ⁻⁴ | | |
| CHA | 1.6×10^{-6} | $3 \pm 1.5 \times 10^{-6}$ | | 10- 145 | |
| N20 | 3×10 ⁻⁷ | ~10 ⁻⁶ | 2×10^{-20} | | |
| 03 | 10 ⁻⁷ -10 8 | >10 ⁻⁸ | 6×10^{-32} | 3×10^{-30} | |

* Galileo values for ${\rm O}_2,$ CH_4 and N_2O from NIMS data; ${\rm O}_3$ estimate from UVS data.

[†] From ref. 16 (P, 1 bar; T, 280 K).

‡ From ref. 17 (P, 1 bar; T, 298 K).

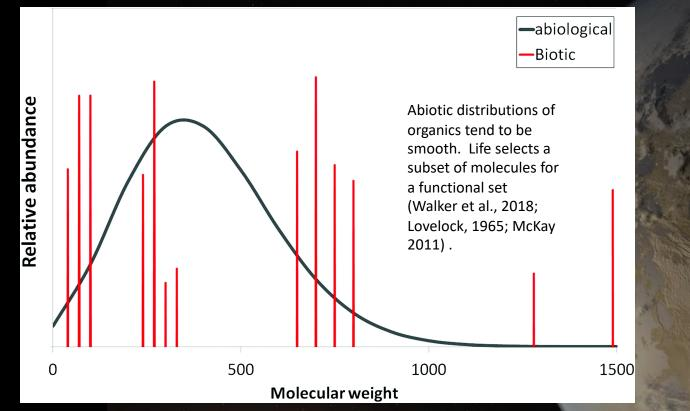
§ The observed value; it is in thermodynamic equilibrium only if the under-oxidized state of the Earth's crust is neglected.



Krissansen-Totton et al., 2016

Earth's thermodynamic disequilibrium is biogenic in origin, and the main contribution is the coexistence of N₂, O₂ and liquid water instead of a more stable nitrate-rich ocean $2N_2(g) + 5O_2(g) + H_2O(I) \rightleftharpoons 4H^+(aq) + 4NO_3^-(aq)$

Agnostic Biosignatures: Life as Improbable Chemistry



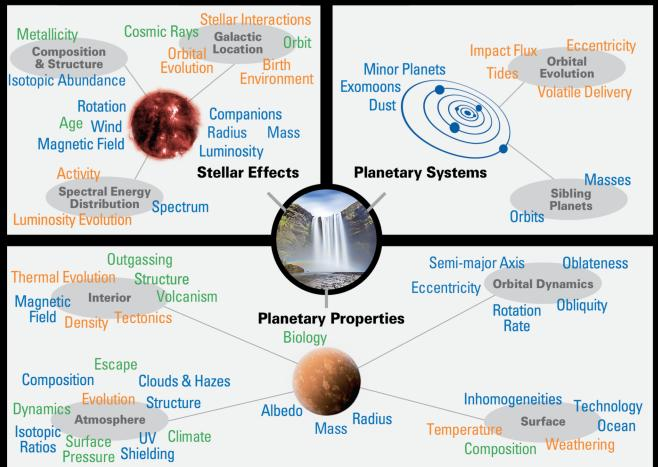
The network topology of Earth's atmospheric

The biosignature becomes the probability of a molecule or selection of molecules occurring abiotically.

Life coevolves with its planet (lithosphere, hydrosphere, chemistry reaction network is structured more atmosphere)/star/system. So we could identify biosignatures that indicate co- like biology than the other planet's (Walker et evolution, e.g. pigments filling atmospheric windows (Kiang et al., 2007b) al., 2018; Solé and Munteanu, 2004).

Towards a comprehensive framework for biosignature assessment

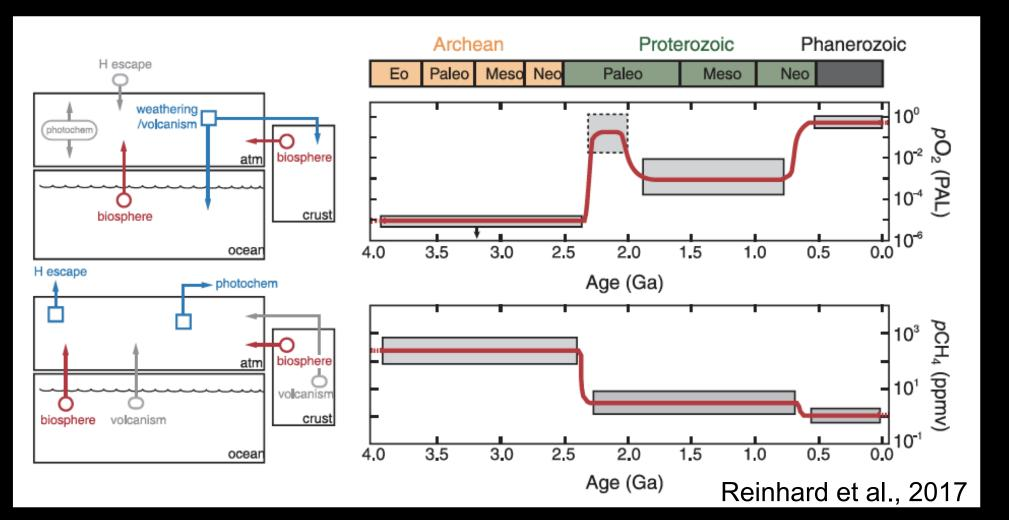
- Biosignatures occur in an environmental context in which geological, atmospheric and stellar processes and interactions, along with evolutionary history, may work to enhance, suppress or mimic biosignatures.
- A comprehensive framework for biosignature identification and assessment must take into account how these interactions affect:
 - False negatives
 - Inferred biosignature surface fluxes
 - False positives



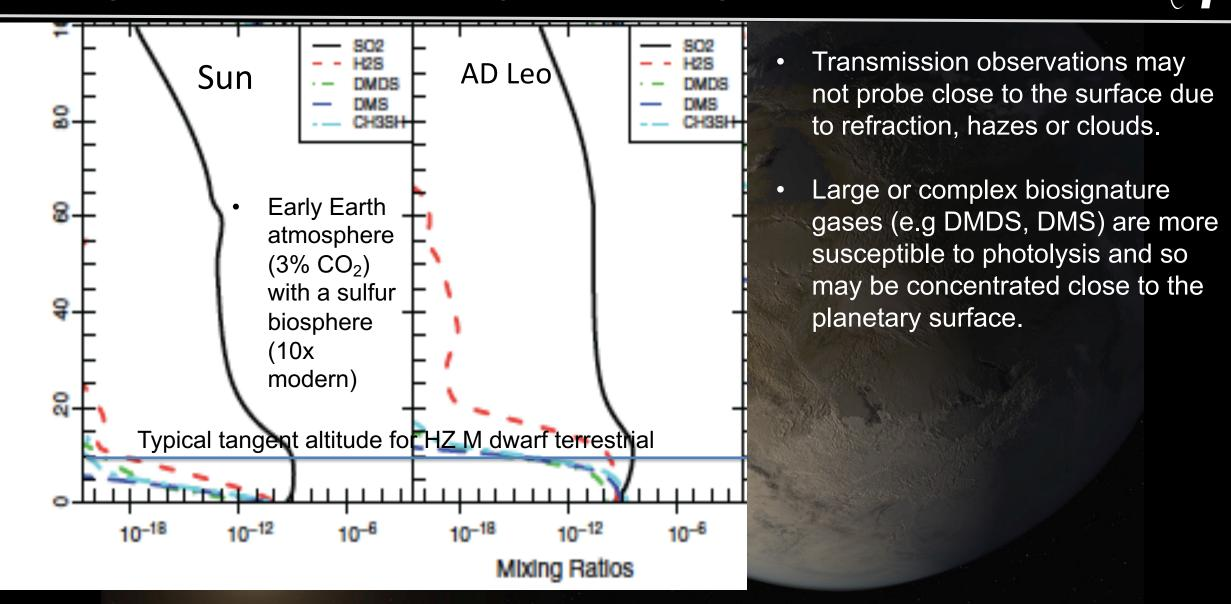
Biosignature environmental "false negatives"



- Occur when a planet's environment, including biogeochemical cycles, suppresses the buildup of of a biosignature, or makes it otherwise difficult to observe (e.g. O₂ over Earth's history).
- Considering false negatives will inform our target selection for biosignature searches (OoL also..)



Biosignature detectability "false negatives"

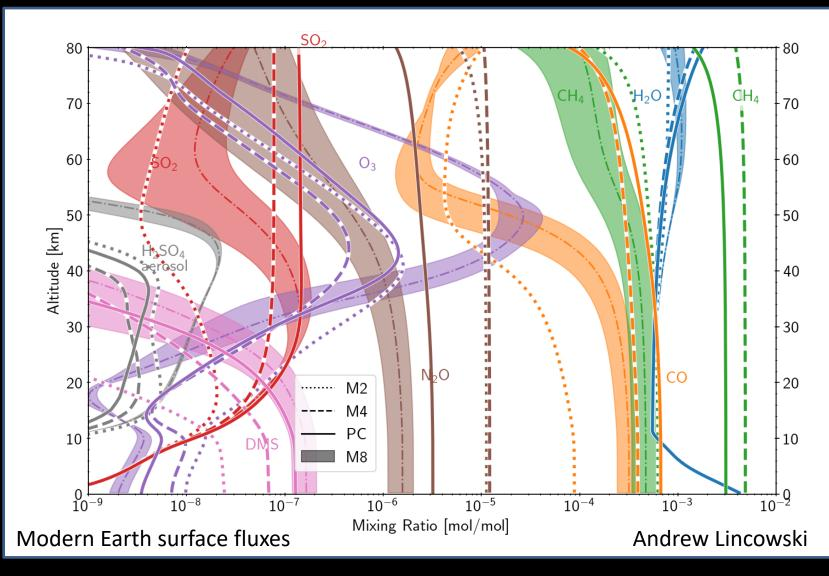


Domagal-Goldman et al., Astrobiology, 2011

The host M dwarf UV spectrum modifies biosignatures



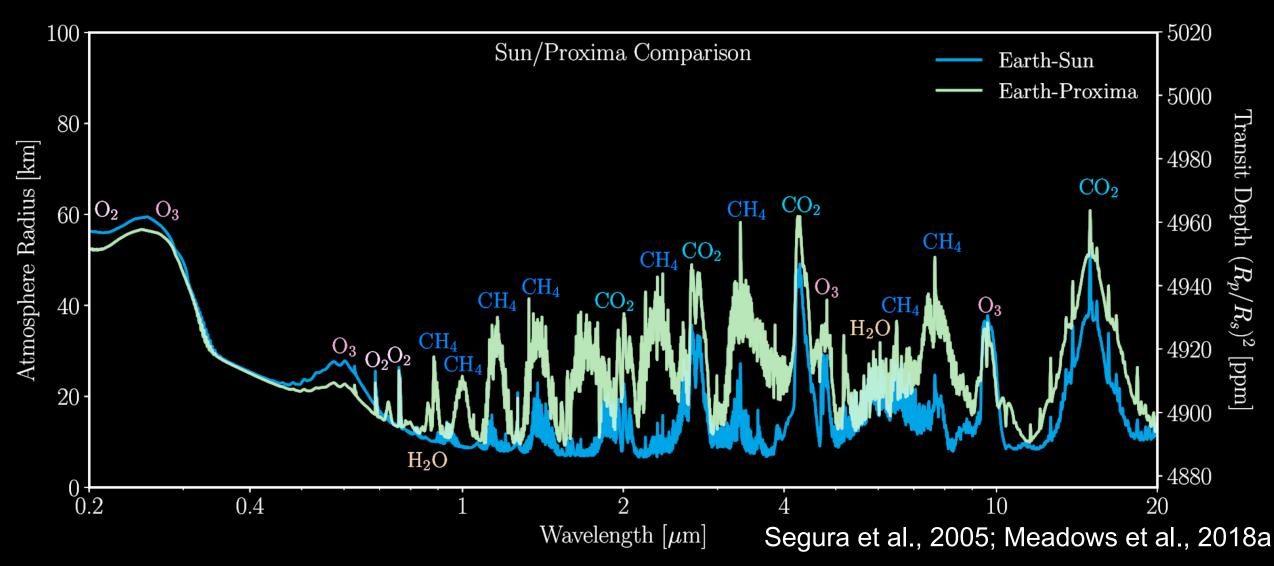
For the same surface fluxes...the biosignature gases CH₄, N₂O and O₃ are strongly affected



Photochemistry Can Enhance Biosignature Detection

évpl

Earth-like planets orbiting M dwarfs may have stronger biosignature features, esp. CH₄

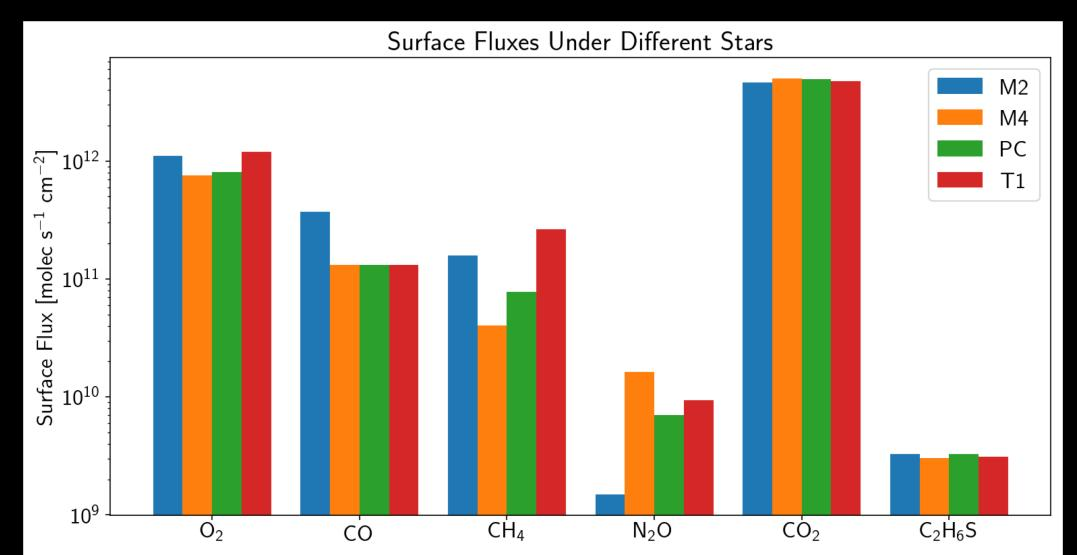


Photochemistry alters inferred biosignature surface fluxes



 CH_4 , N_2O and O_3 inferred fluxes are strongly affected (and all biosignatures)

To correctly translate an observed abundance into a surface flux requires knowledge of planet and star.



A lot of possible biosignature false positives are known...

| Mechanism | Action | Targets affected | Potential O ₂ produced | Potential O ₃ produced | Spectral discriminant | References |
|--|---|--|---|---|---|---------------------------------------|
| O ₂ runaway from a superluminous pre-main sequence star | Massive H ₂ O evaporation and photolysis during the host star's superluminous pre-main sequence | HZ planets orbiting late-type M dwarfs | 100s of bar, depending on initial water inventory | Possible, after complete loss of H_2O | O ₄ in transmission (NIR) and direct imaging (visible + NIR) | Luger and Barnes, 2015; Tian, 2015 |
| Lack of noncondensable gases | phase Lack of cold trap allows water to enter stratosphere and be photolyzed | HZ planets orbiting any stellar type | 15% O ₂ | Not calculated | Quantification of O_2 , and N_2 abundance via the N_2 - N_2 collisional pair at 4.1 μ m | Wordsworth and Pierrehumbert, 2014 |
| Desiccated planets | Lack of water inhibits catalytic recombination of CO ₂ | HZ planets orbiting late-type M dwarfs, also volatile-poor planets | 15% O ₂ | 0.2 times Earth's for M dwarfs | Absence of H ₂ O absorption in direct imaging. O ₃ looks similar to Earth's. | Gao et al., 2015 |
| Photochemical production from CO ₂ photolysis | High stellar FUV/ NUV, reduction of O ₂ sinks | HZ planets orbiting K and M dwarfs | <0.02% for F and G star planets <6% for M dwarf planets with O ₂ -saturated oceans | 0.15–0.01 times Earth's for M dwarf planets depending on sinks | Presence of CO, CO ₂ , M dwarf spectral host | Harman et al., 2015 |
| Photochemical production on CO ₂ -rich, H-poor planets | High stellar FUV/MUV photolysis CO ₂ and produces O ₃ | HZ planets orbiting F dwarfs and some M dwarfs | 40 ppm | 0.1 times Earth's for M dwarfs | Presence of CO, absence of H- bearing gases such as CH ₄ | Domagal-Goldman et al., 2014 |
| Photochemical production from CO ₂ photolysis and stellar inhibition of recombination | High stellar FUV/ NUV destroys HO _x species and inhibits CO ₂ recombination | HZ planets orbiting M dwarfs, CO ₂ -rich (<10%) atmospheres | 0.2% for M dwarfs with high FUV/ NUV ratios | 0.06 times Earth's for M dwarfs | Presence of CO, CO ₂ , high FUV/NUV ratio for the parent star with low absolute NUV | Tian <i>et al.</i> , 2014 |
| Photochemical production from CO ₂ photolysis | CO_2 photolysis and no CO_2 or CH_4 surface flux | 1 bar CO ₂ -rich (90%) atmospheres orbiting a G2V | 0.1% O ₂ | 0.3 times Earth's for G dwarfs | Presence of CO, CO ₂ | Hu et al., 2012 |

HZ=habitable zone.

A false positive is an abiotic planetary process, including atmospheric evolution, that can mimic a biosignature.

These have been extensively studied for O_2 (and we are *still* working on them!)

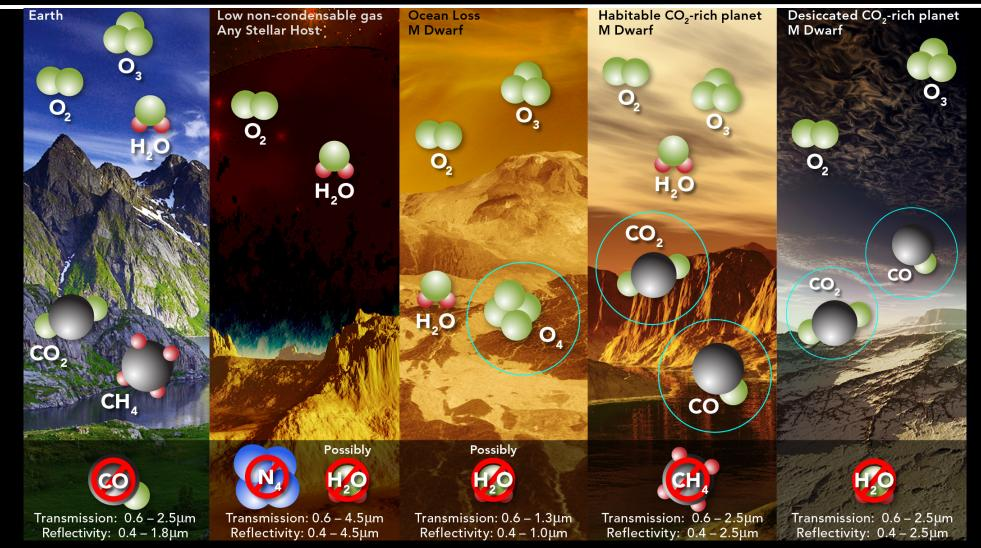
M Dwarf planets currently appear most affected.

- Pre-main-sequence ocean
 loss
- UV spectrum drives different photochemistry (CO₂ and H₂O photolysis).

Meadows, 2017

... but each biosignature false positive has a discriminant

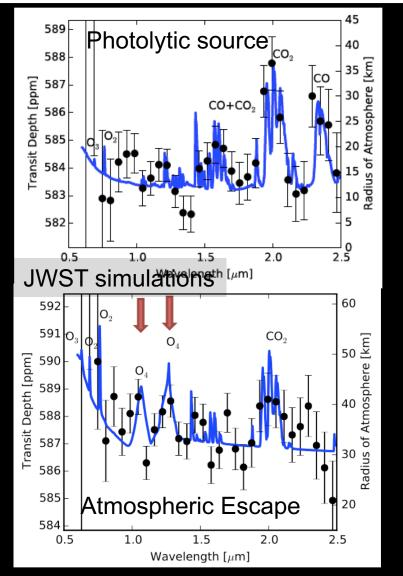




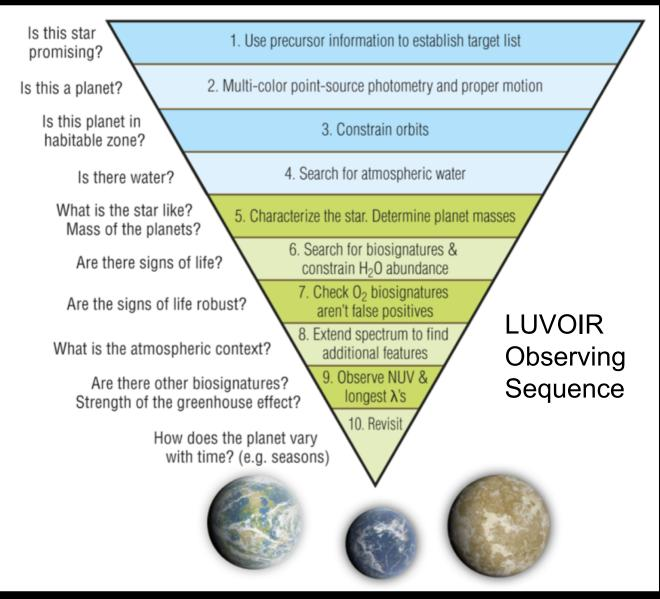
- To interpret a detection of O₂ we also need to 1) characterize the stellar UV spectrum and 2) assess planetary composition to rule out potential false positives (Meadows, 2017; Meadows et al., 2018b)
- Ruling out false positive mechanisms *increases our confidence* in a biological source for a biosignature.

Knowledge of false positives guides observing strategies





Schwieterman et al., 2016a,b. see also Wang et al., 2016.



Fischer et al., 2018; LUVOIR Interim Report

Venus may help us understand false positive chemistry



- Venus' history of ocean loss may be common for terrestrial exoplanets, especially those with very high levels of insolation.
- Although undergoing massive and rapid CO₂ photolysis in a hydrogen-poor environment, the Venus atmosphere does not build up O₂ as a byproduct.
- This is believed due to the action of catalysts, and a lot of that chemistry is NOT in our exoplanet models.
- By studying Venus' photochemistry we can improve our predictions of the likelihood that a false positive will occur (see Giada's talk!).

Comprehensive Assessment: Environmental Context is Key

- The environment can suppress biosignature detectability (false negatives)
- The environment can mimic biosignatures (false positives)
- The host star can enhance or destroy biosignatures, and influence our inferred surface flux
- Identifying, searching for and ruling out potential false positives enhances our confidence in biosignature detection.
- Biosignatures may be most detectable on planets orbiting M dwarfs, but these planets may also have the highest probability for false-positives.

Astrobiology Themes

- Astrobiology is necessarily massively interdisciplinary
- Studies of planet formation, the origin of life, the coevolution of life with its environment, Solar System planetary evolution and processes, star-planet interactions, and life's impact on its environment all inform and feed into the search for life beyond the Solar System.
- Life is a planetary process, it may be needed to correctly assess a potentially habitable planetary environment.
- Star-planet interactions can also suppress, enhance or modify a biosignature. Understanding stellar processes and interactions are key to understanding habitability and biosignatures.
- Detecting a potential biosignature is only the first step, you will need the field of astrobiology to help you interpret what you are seeing!

Questions?

