Exoplanet Science with the Origins Space Telescope

Tiffany Kataria (NASA JPL/Calfornia Institute of Technology) on behalf of Kevin B. Stevenson (STScI) and Jonathan J. Fortney (UCSC), STDT members and Exoplanet Science Working Group Co-Leads and the OST Exoplanets Science Working Group

Sept 18, 2018




1.201



The OST NASA Decadal Study

NASA Astrophysics Roadmap "Enduring Quests-Daring Visions", formerly known as Far-Infrared Surveyor
Goal: large general astronomy mission with exciting science that is technologically executable in 2030s
OST study has two concepts:

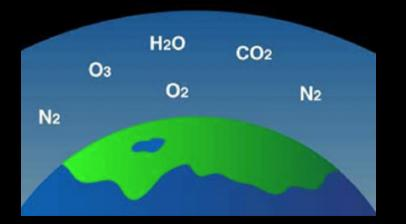
Mission Concept 1, completed, described in interim report
Mission Concept 2, design reviews underway, will be described in final report due early next year



•

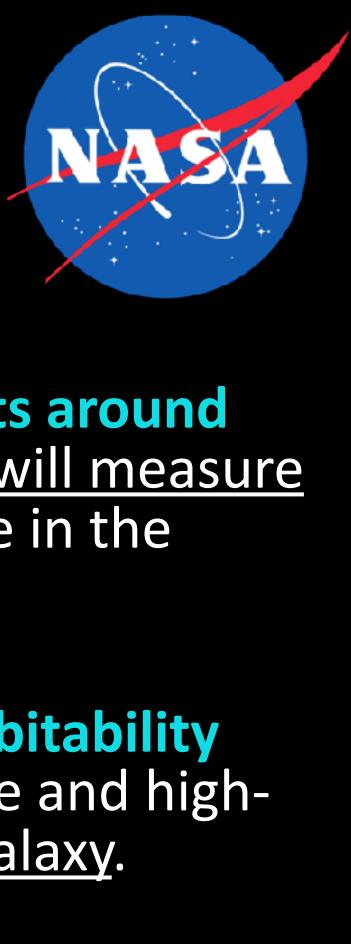


ORIGINS Space Telescope OST SC



- atmospheres of Earth-sized habitable exoplanets.
- hosts across cosmic time.

From first stars to life



- Are we alone? OST question: How common are life bearing planets around dwarf stars? With sensitive mid-infrared transit spectroscopy, OST will measure biosignatures, including ozone, carbon-dioxide, water, and methane in the

How did we get here? OST question: How do the conditions for habitability develop during the process of planet formation? With the sensitive and highresolution far-IR spectroscopy OST will map the water trail in our Galaxy.

How does the Universe work? OST question: How do galaxies form stars, make metals, and grow their central supermassive blackholes from reionization to today? OST will spectroscopically 3D map wide extragalactic fields to measure simultaneously properties of growing super-massive blackholes and their galaxy

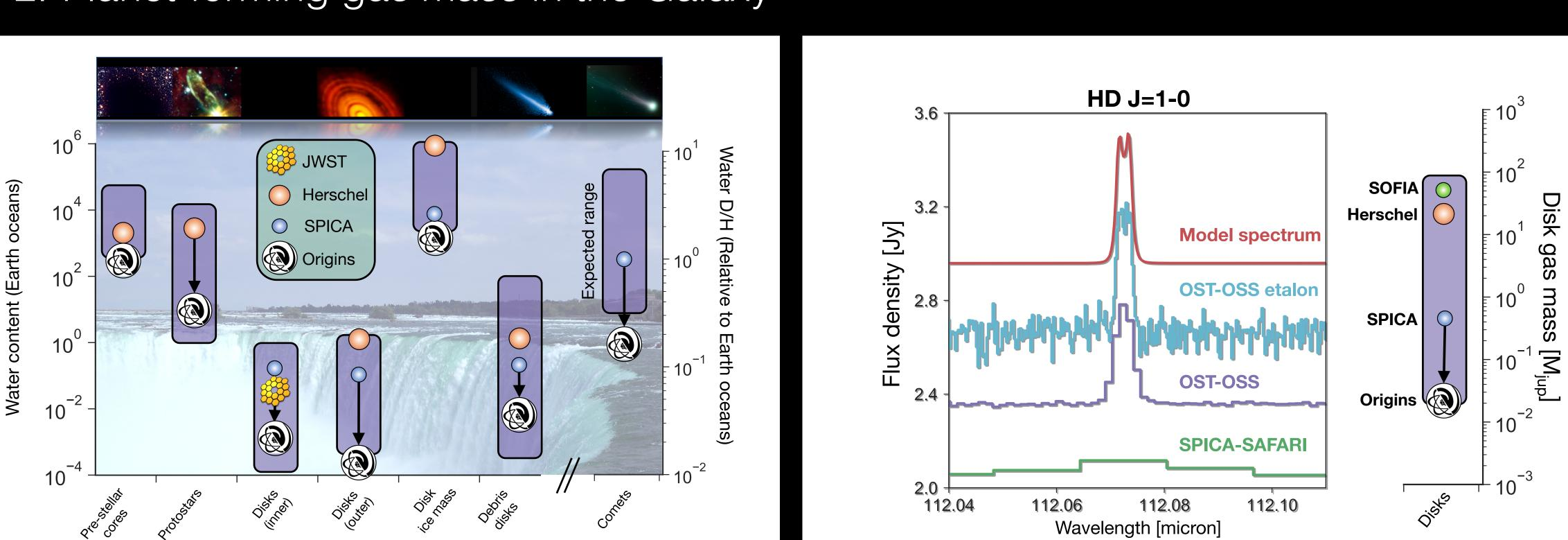





Sensitivity of OST to water and disk masses

OST is designed to create a complete census of: 1. Volatiles (traced by water) from the ISM to exoplanetary atmospheres around all

- stellar types
- 2. Planet-forming gas mass in the Galaxy





Are we alone? OST will assess the habitability of nearby exoplanets and search for signs of life.

Ozone


(O₃)

10µm

Methane (CH₄)

5µm

Carbon Dioxide (CO₂)




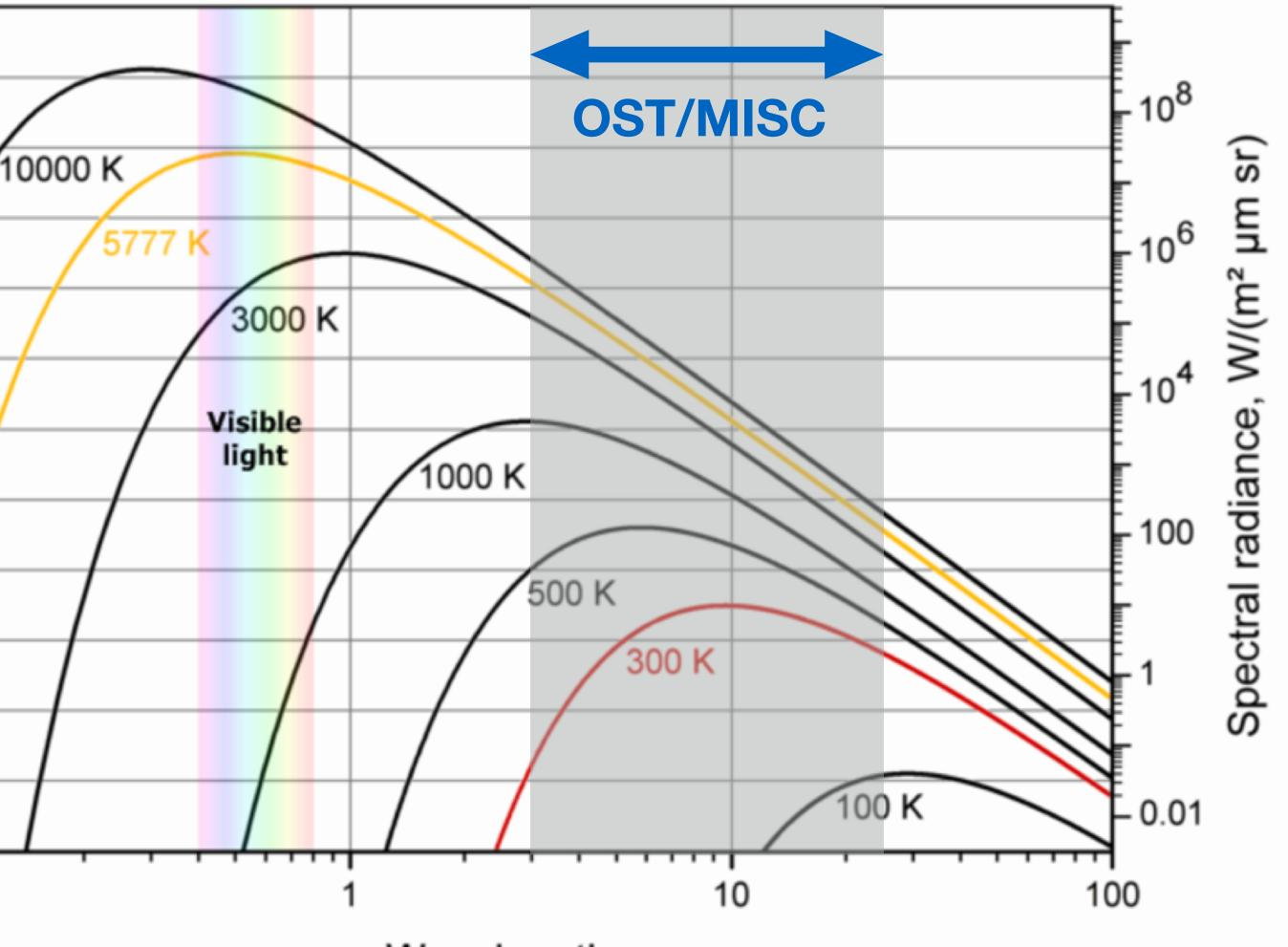
20µm



Why the mid-infrared?

 Access to thermal emission and the temperature structure of atmospheres Absorption features for a D range of interesting gases Broad wavelength coverage for context and the detection of the unexpected

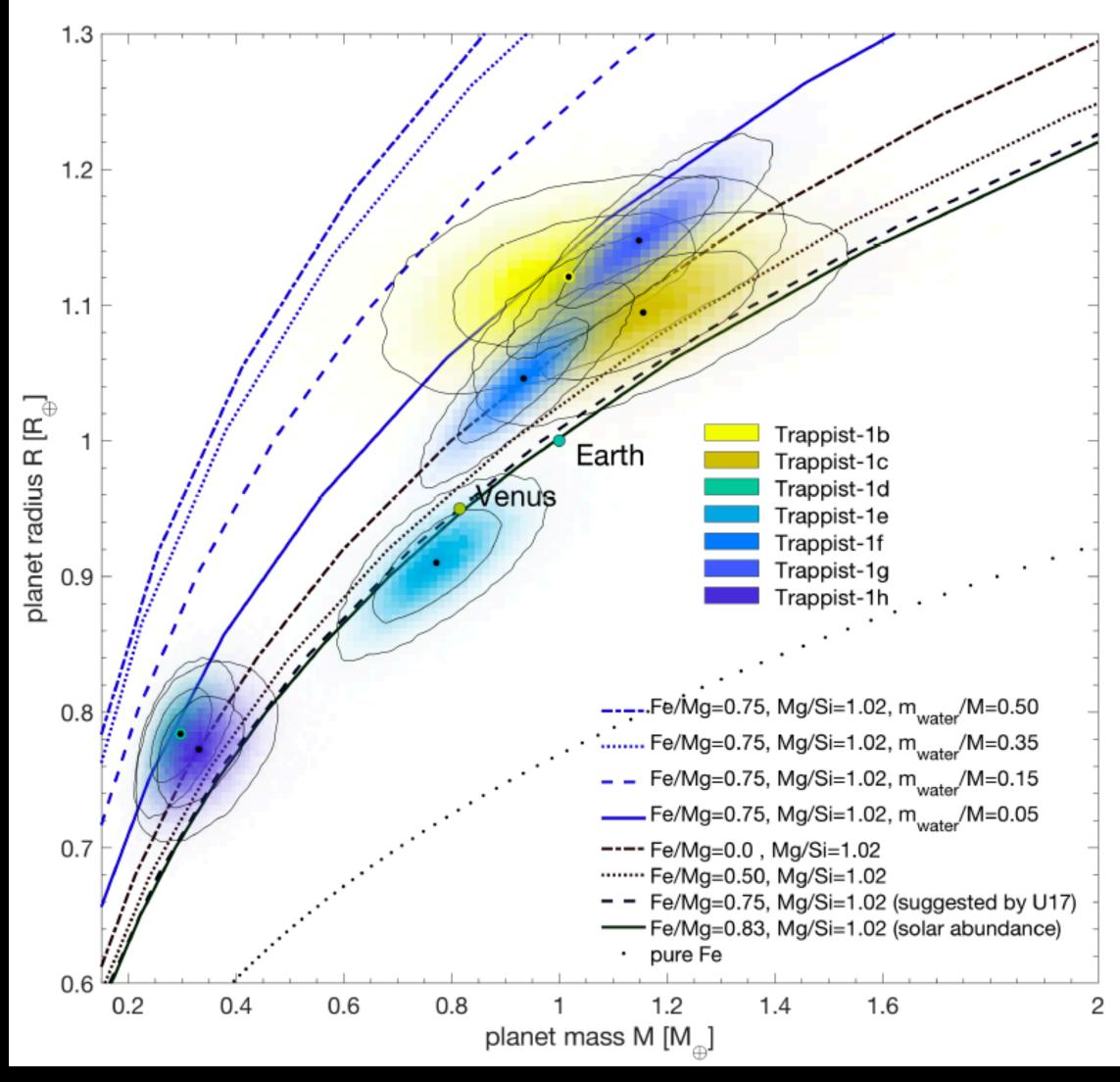




Wavelength, µm

Why transiting exoplanets?


- Precisely determined masses and radii
- Stellar (and planetary) radii to ~5% with GAIA
- Bulk densities for planetary classification before atmospheric characterization
- We can target planets known to be predominantly rocky





Why Marfs?

- 75% of stars within 15 pc are M dwarfs Expect to detect about a dozen HZ exoplanets transiting mid-to-late M dwarfs within 15 pc (later slides) Four such planets are already known (TRAPPIST-1d,e,f and LHS-1140b)
- Advantages of small planets transiting smaller stars
 - Larger transit depths
 - Closer habitable zones (5 100 days)
 - Increased transit probability in HZ



T. Henry, RECONS survey

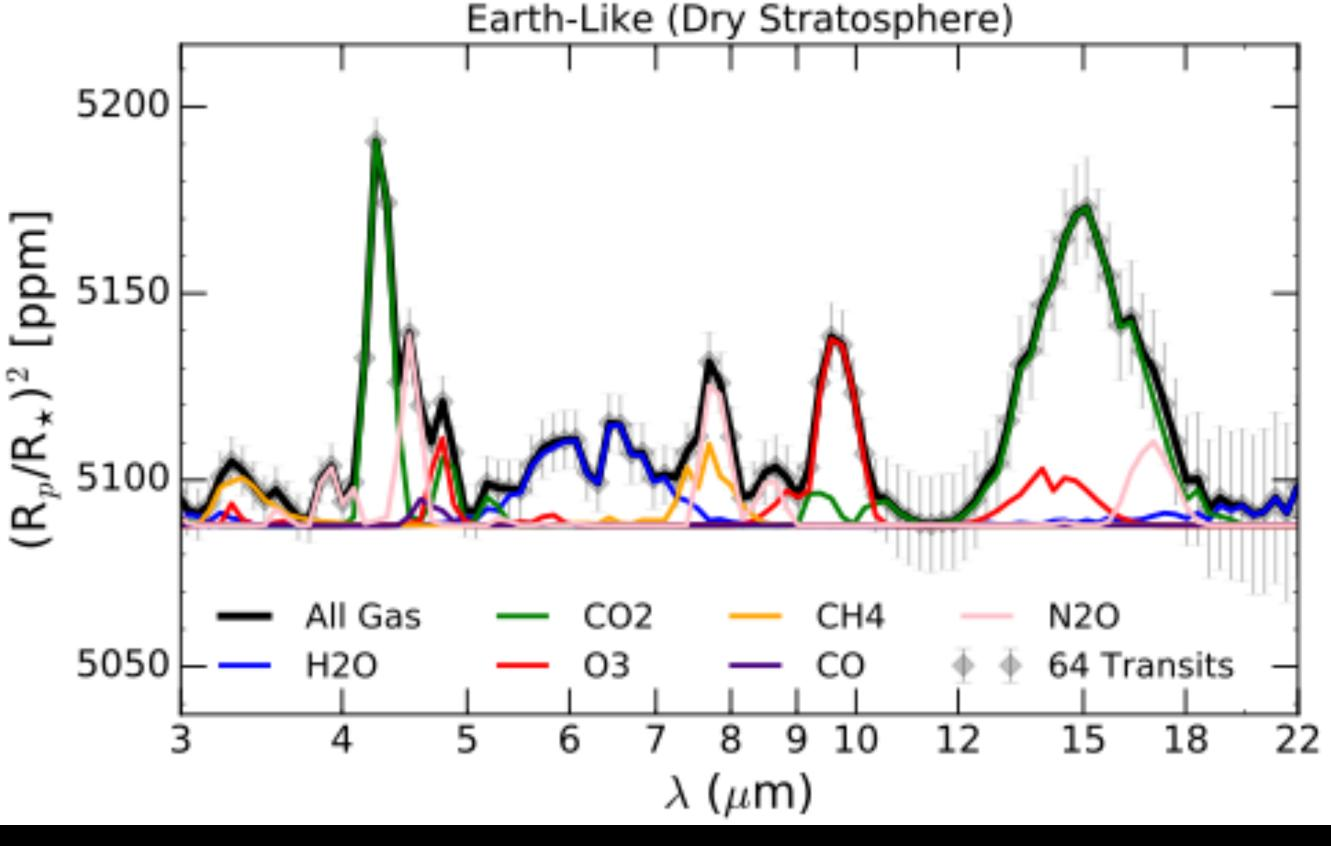






- Simultaneous wavelength coverage from 3-22 microns
 - Spectral resolving power $(\lambda/\Delta\lambda)$ of R = 50 - 300
- HgCdTe detectors will be developed to meet science requirements (noise floor goal of < 5 ppm over 3-10.6 μm)
 - MISC design is insensitive to telescope jitter (Matsuo et al, 2016) MISC will be sensitive to key spectral signatures (H2O, CO2, O3, CH4, N2O) for HZ planets with Earth-like atmospheres transiting mid-to-late M dwarfs

Mid-Infrared Spectrometer and Camera (MISC) Instrument



TRAPPIST-1e-like planet (0.91 Earth radii), TRAPPIST-1-like star (2560 K, Kmag = 8), Earth-like atmospheric composition, 64 visits, R=100, 5ppm noise floor for MISC







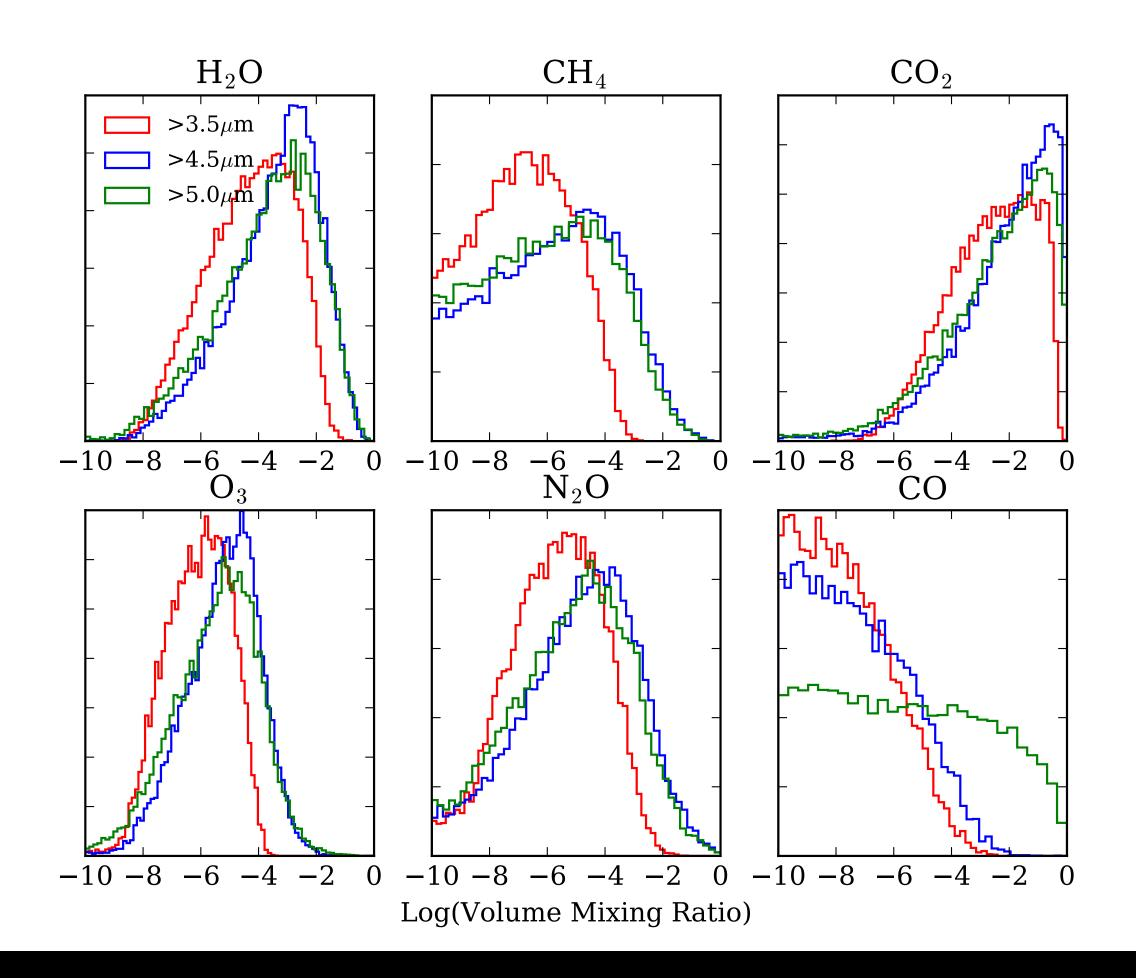
origins Space Telescope OST Exoplanet Papers


- Tremblay et al., NAS ESS White paper • **Tremblay** et al., in prep
 - -Question: How well can we can constrain the presence of biosignatures in the atmospheres of terrestrial HZ planets orbiting M stars? -Trades explored: Aperture size, wavelength coverage, atmospheric
 - type
- **Zellem** et al., in prep
 - -Question: What are the estimated yields of terrestrial HZ M dwarf planets? What metrics will we use to select targets?
- Morley et al., in prep
 - -Question: What planetary types will we characterize with OST?



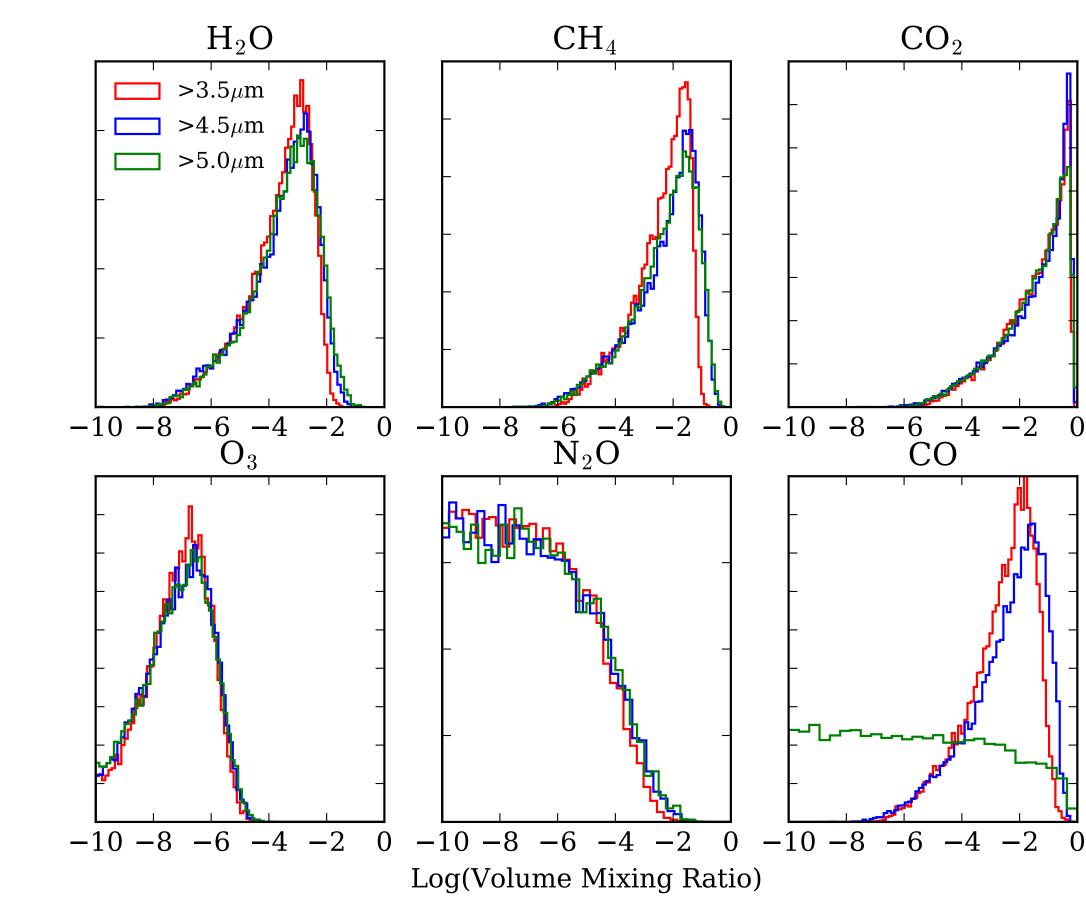
ORIGINS Space Telescope Iransmission Spectroscopy Wavelength coverage

Earth-Like





Enhanced methane



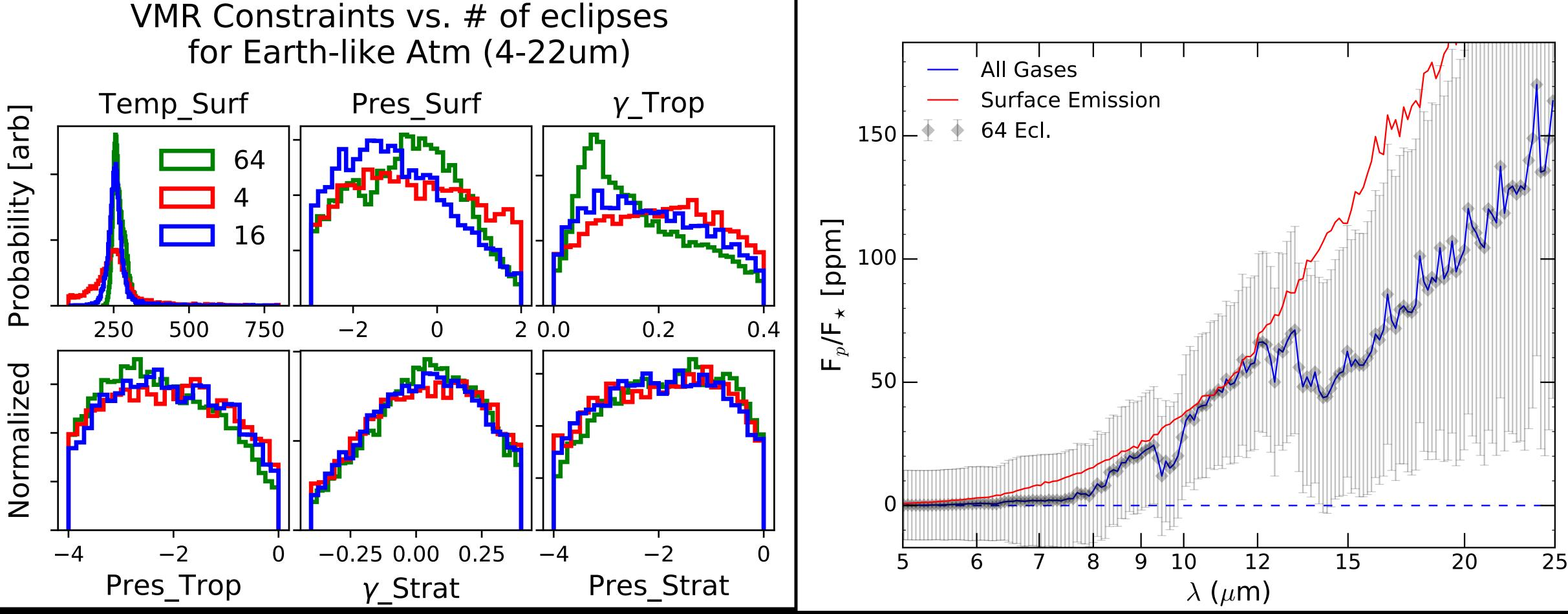






Emission Spectroscopy Thermal constraints

for Earth-like Atm (4-22um)





Layer-Cake Observing Strategy

Tier	Objectives	# of Planets	# of Transits/ Eclipses Per Planet	Total # of Transits/ Eclipses	Total time (hrs)
1	Spectral modulation	12-16	4 transits	48-64	192-256
2	Temp to support liquid H2O	6-8	12 eclipses	72-96	288-384
3	Search for biosignatures (CH4, O3, N2O)	best 4	67 transits	268	1072

Ancillary Exoplanet Science with OST

Characterizing Jupiter- and Neptune-class atmospheres at closer to solar system temperatures, beyond the reach of JWST Jupiter and Saturn analogs through time via coronography (an upscope) Thermal phase curves and eclipse mapping of terrestrial HZ planets

1000 K

eff

3000 K

300 K

100 K



GJ 436b


Jupiter





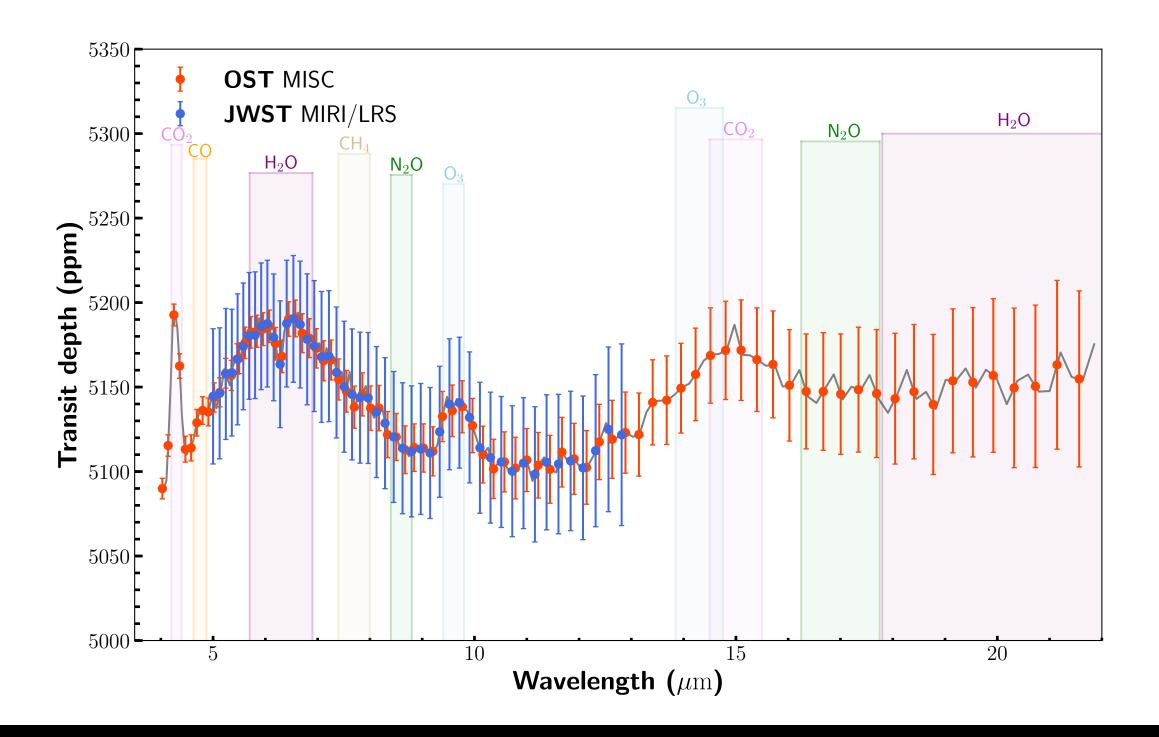
Conclusions

- M dwarfs are important targets in the search for life
- OST will target terrestrial planets in the habitable zone of M dwarfs to detect biosignatures and constrain habitability
- OST will enable technical advances with detector technology
- Ultimately, OST will leverage previous heritage of characterizing transiting exoplanets, extending high-fidelity measurements to the mid-IR which are best studied via transit spectroscopy






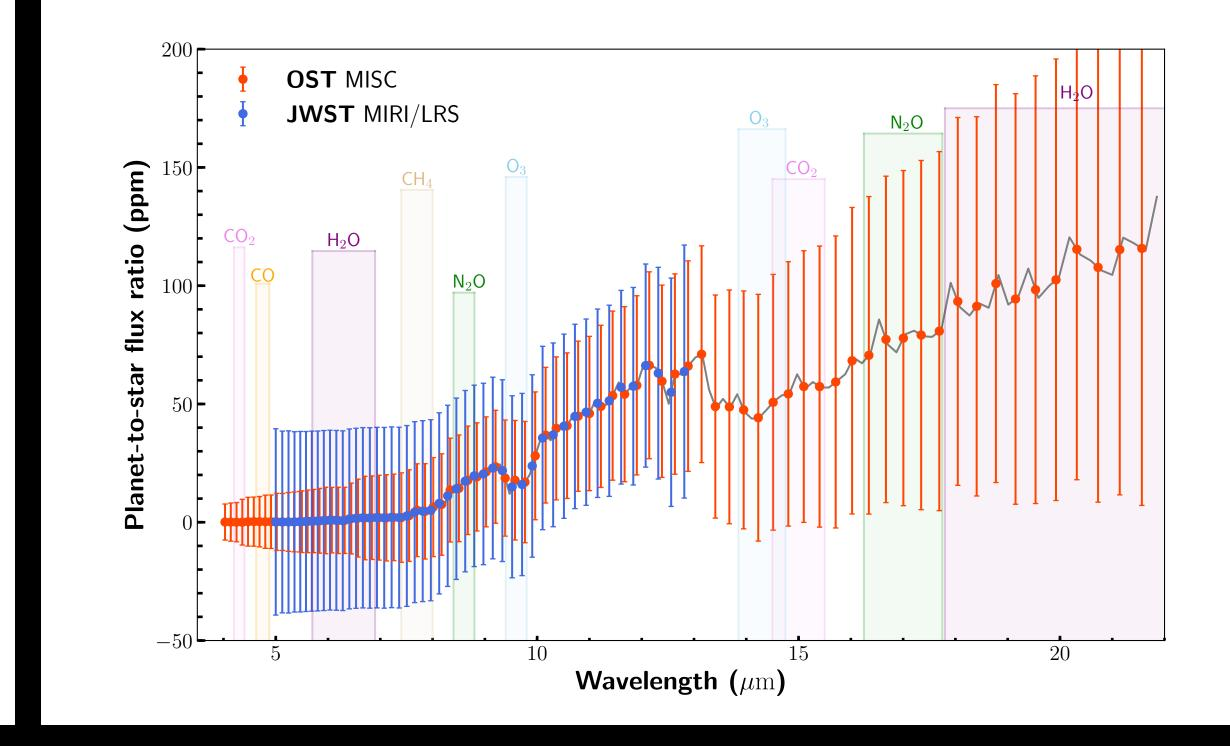




TRAPPIST-1e-like emission/transmission spectra, 64 visits each, R = 50, Kmag = 8 Optimistic 30 ppm noise floor for MIRI/LRS, 5ppm for OST

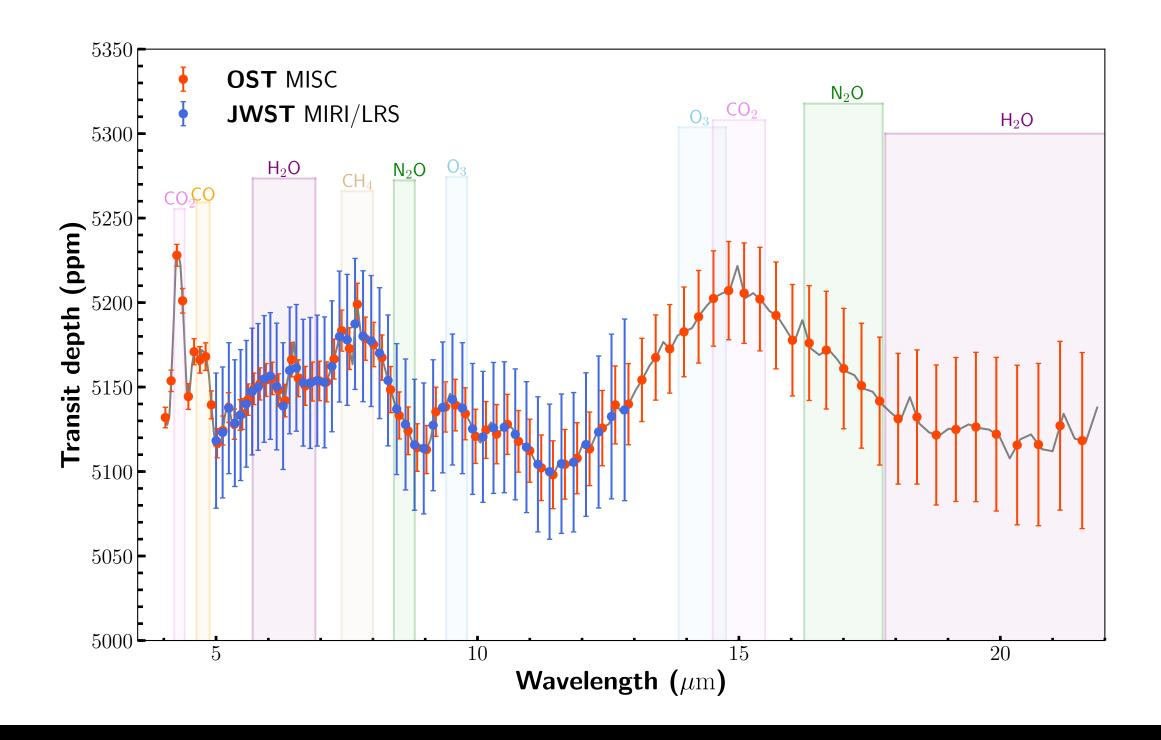
Earth-like case





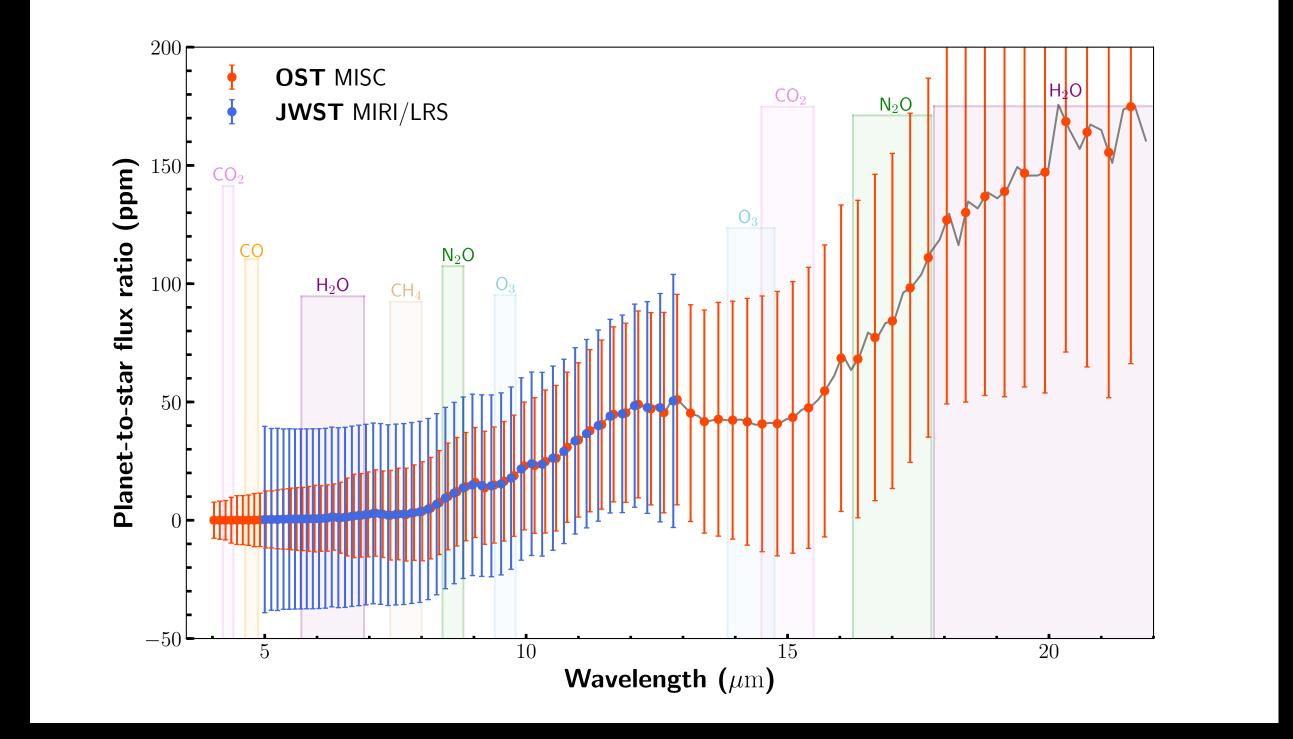






TRAPPIST-1e-like emission/transmission spectra, 64 visits each, R = 50, Kmag = 8 Optimistic 30 ppm noise floor for MIRI/LRS, 5ppm for OST

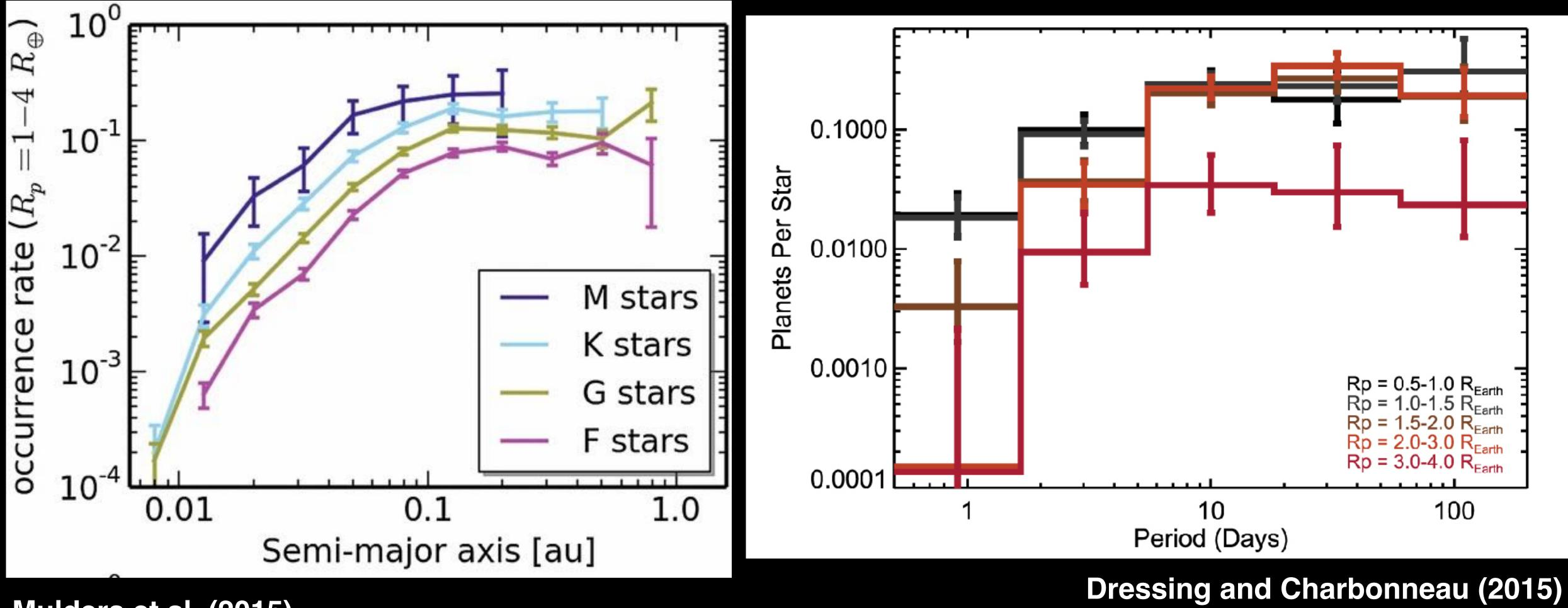
Enhanced methane case





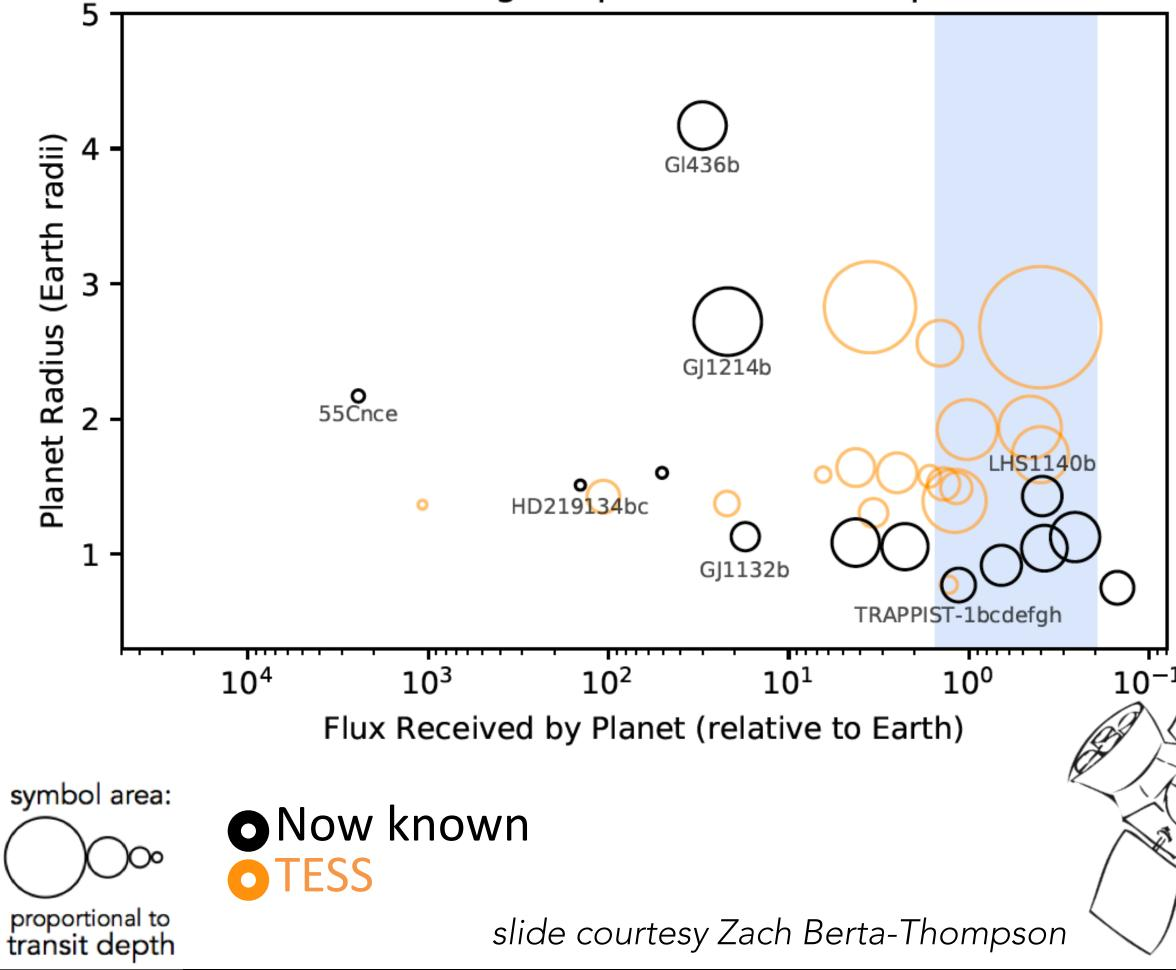


Planet/star occurrence



Mulders et al. (2015)

Transiting Exoplanets within 15pc



How many M dwarf planets?

Spectral type	Mass (M_{\odot})	Radius (R_{\odot})	$T_{\rm eff}$ (k
M7-M7.5	$N(0.1, 0.01^2)$	$N(0.12, 0.01^2)$	N(2700, 2
M8-M8.5	$N(0.09, 0.01^2)$	$N(0.11, 0.01^2)$	N(2500, 2
M9-M9.5	$N(0.08, 0.01^2)$	$N(0.1, 0.01^2)$	N(2300, 2
	$N(0.07, 0.01^2)$	$N(0.09, 0.01^2)$	N(2100, 2
	Planet mass (M_{\oplus})	$N(0.81, 0.34^2)$	
	Planet density (ρ_{\oplus})	$N(0.79, 0.12^2)$	
	Planets	42 ± 10	
	Systems	22 ± 5	
	Temperate planets	14 ± 5	

SPECULOOS estimated yields, Delrez+2018



200^{2} 200^{2} 200^{2}



Atmosphere types

