



# TESS Stellar Variability Catalog (TESS-SVC)

Tara Fetherolf
CSU San Marcos
Visiting Assistant Professor

Collaborators: Joshua Pepper, Emilie Simpson, Stephen R. Kane, Teo Močnik, John Edward English, Victoria Antoci, Daniel Huber, Jon M. Jenkins, Keivan Stassun, Joshua D. Twicken, Roland Vanderspek, Joshua N. Winn

ExSoCal 2023

December 11, 2023

### TESS-SVC is Available as a HLSP

https://archive.stsci.edu/hlsp/tess-svc

### The TESS Stellar Variability Catalog (TESS-SVC)

Primary Investigator: Tara Fetherolf

**HLSP Authors:** Tara Fetherolf, Joshua Pepper, Emilie Simpson, Stephen R. Kane, Teo Mocnik, John Edward English, Victoria Antoci, Daniel Huber, Jon M. Jenkins, Keivan Stassun, Joseph D. Twicken, Roland Vanderspek, Joshua N. Winn

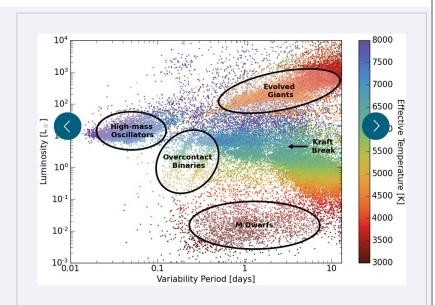
Released: 2023-08-15

Updated: 2023-08-15

Primary Reference(s): Fetherolf et al. 2023 ☑

DOI: 10.17909/f8pz-vj63 ☐

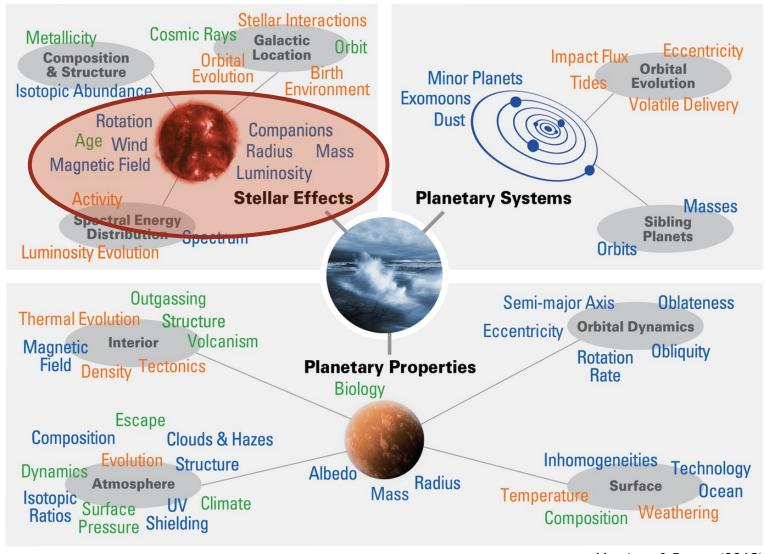
Read Me




### **Luminosity Versus Variability Period**

Calculated stellar luminosities versus the measured variability periods of stars that are identified as significantly variable, and thus are included in TESS-SVC. The points are colored by the effective temperatures reported by the TESS Input Catalog (TIC; Stassun et al. 2018; Stassun et al. 2019), and luminosities are calculated from the effective temperatures and stellar radii available in the TIC (Stassun et al. 2018; Stassun et al. 2019). Several known astrophysical relationships are highlighted and labeled with faded ellipses.

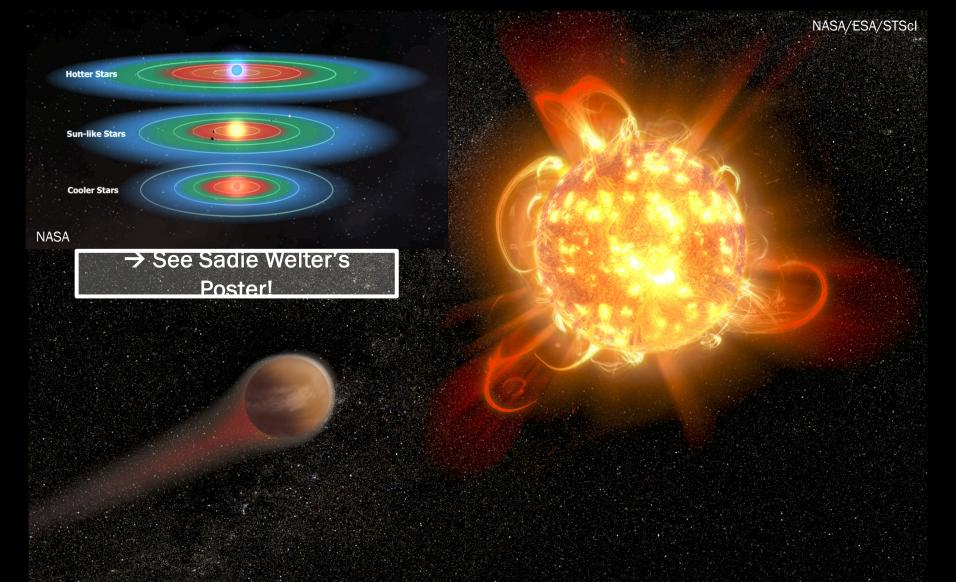
### "Know thy Star, Know thy Planet"



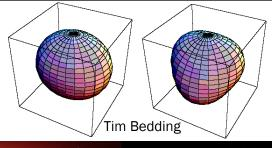
# Effects of Stellar Activity on Earth

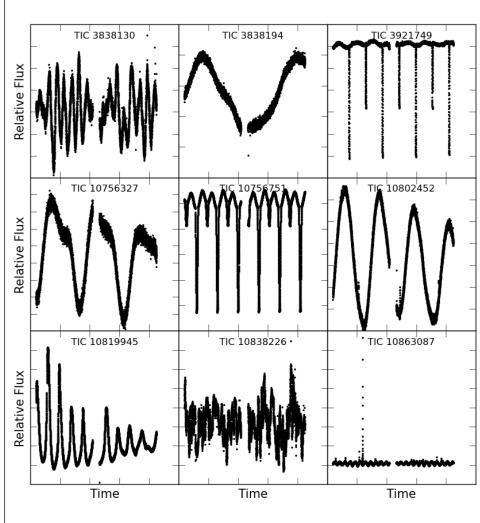


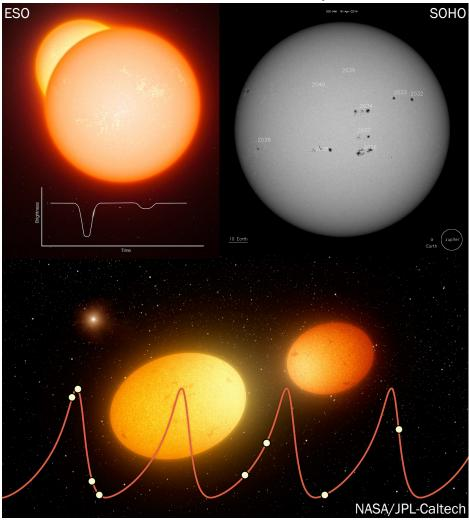
# Does Variability Affect Habitability?



## Stellar Variability

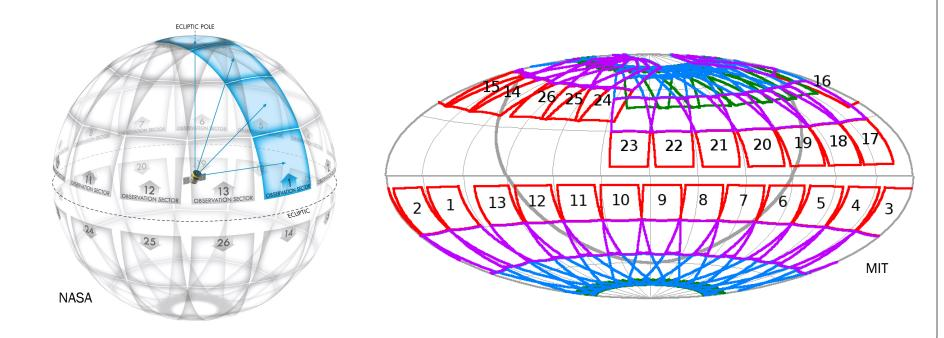






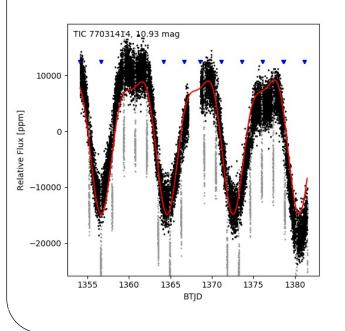
### Transiting Exoplanet Survey Satellite

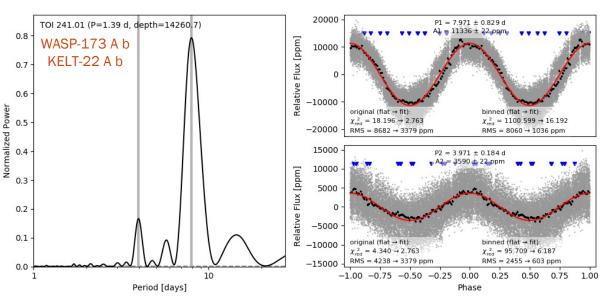
- TESS Prime Mission observed ~230,000 stars
- Nearly continuous observations over 27-day segments
- Produced high-precision space-based photometry



### Periodic Variability Search

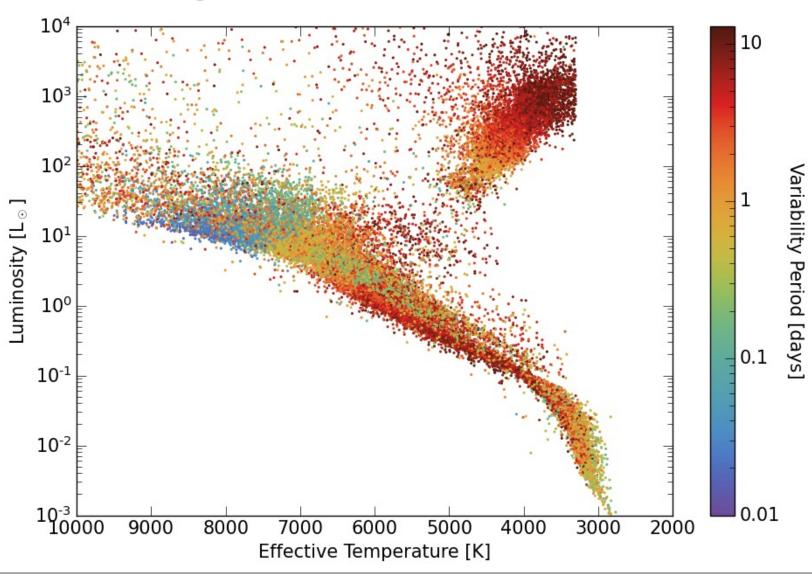
- All TESS Prime Mission 2-min light curves
- Periodogram searches: 0.01-1.5 days & 1-13 days
- Aimed to produce "high-purity" catalog:
  - Removed spacecraft systematic noise
  - Identified significant stellar variability

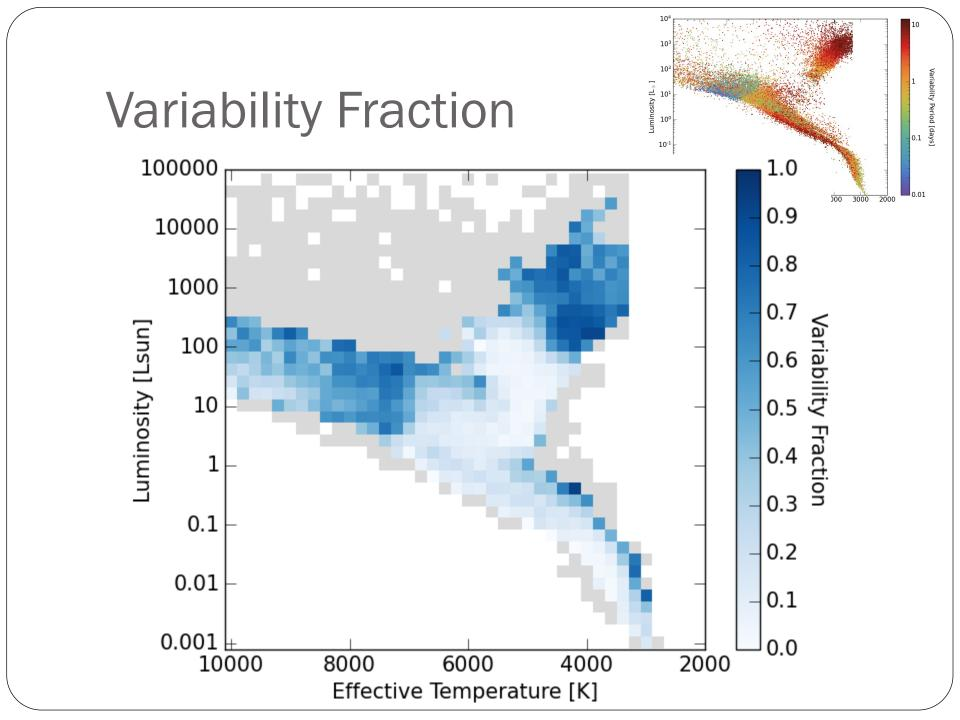




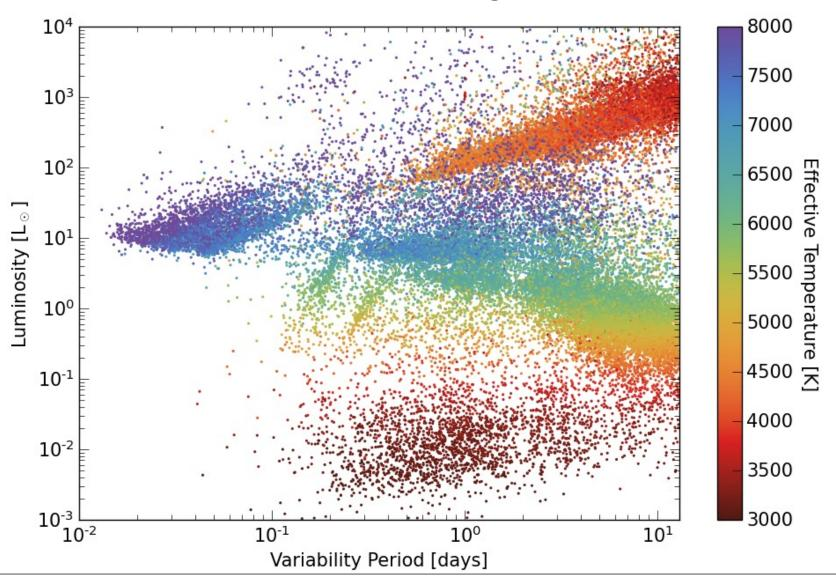
→ Consistent with Hellier et al. (2019) and Labadie-Bartz et al. (2019)

### HR Diagram

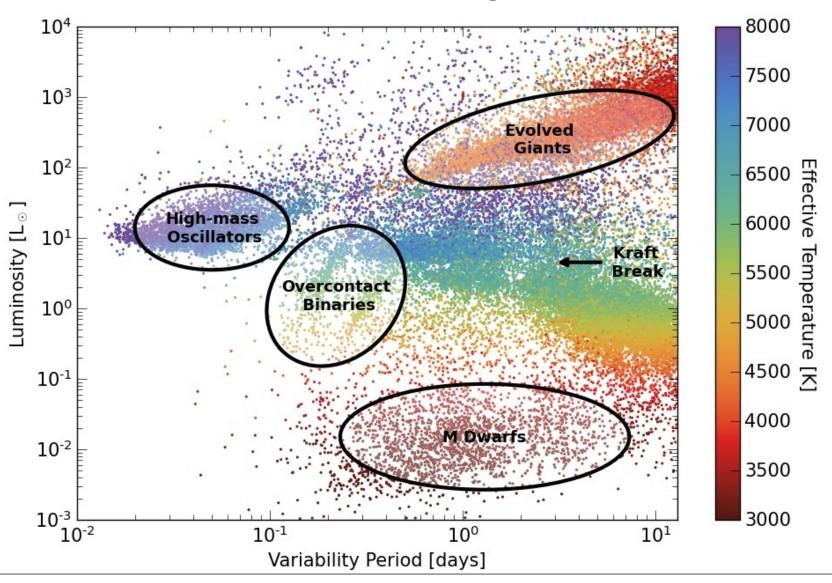




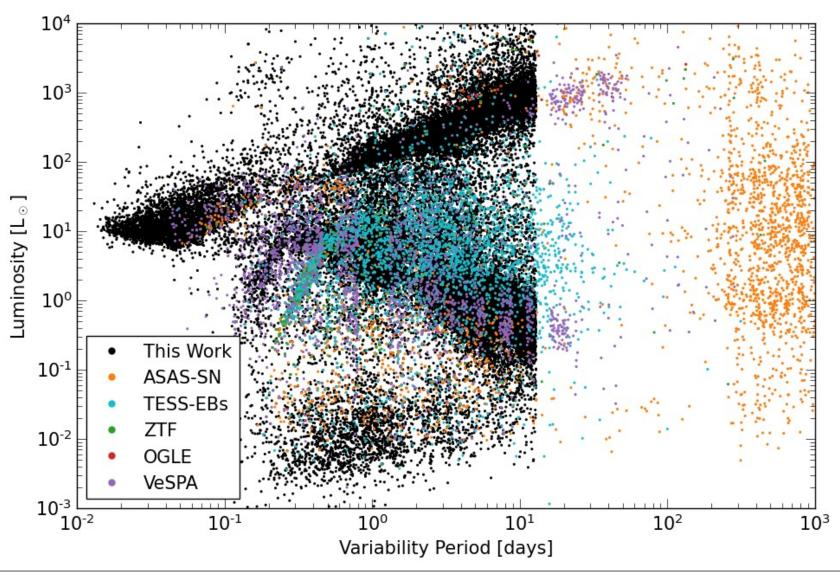
### Period vs. Luminosity



### Period vs. Luminosity

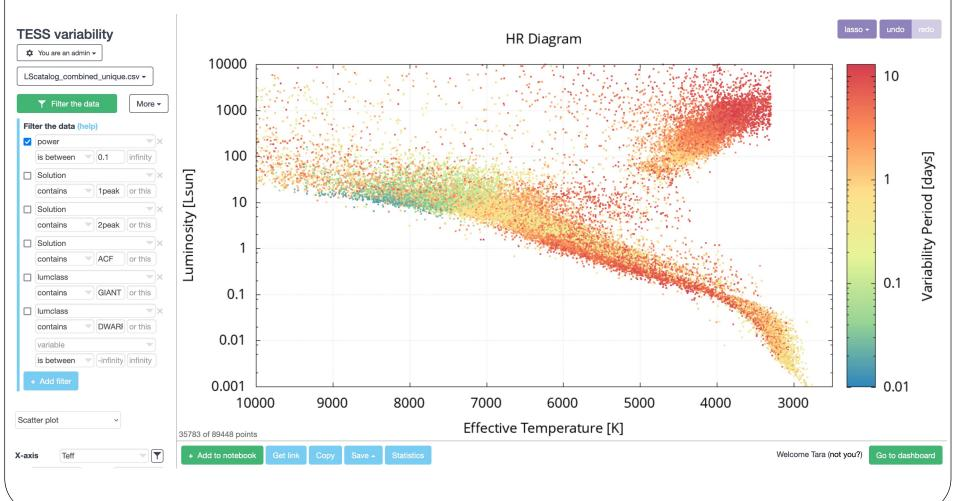


# Comparing Variability Catalogs



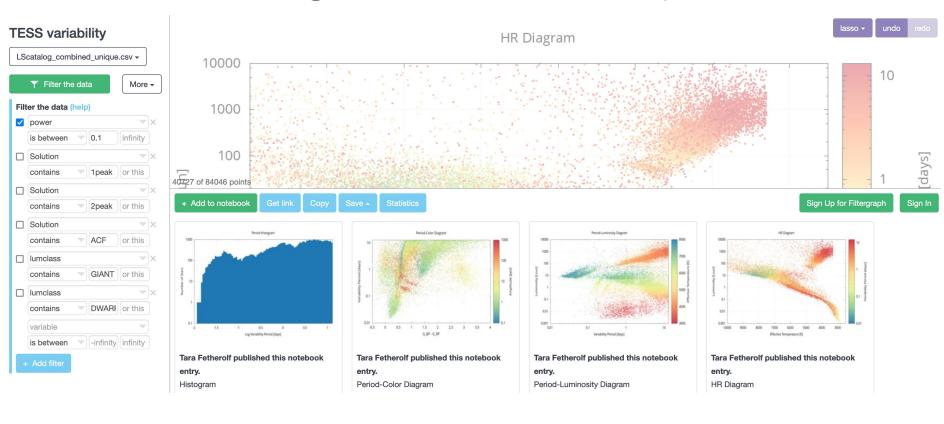
### FilterGraph Showcase

https://filtergraph.com/tessvariability



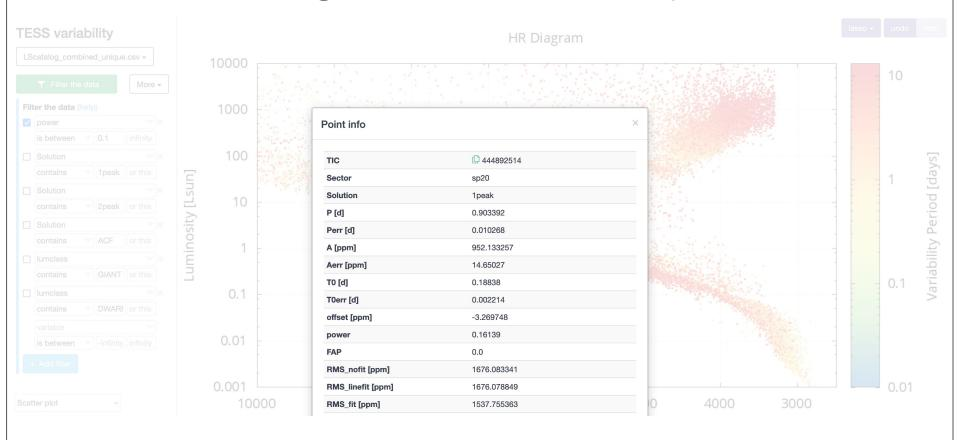
### FilterGraph Showcase

https://filtergraph.com/tessvariability



### FilterGraph Showcase

https://filtergraph.com/tessvariability



### TESS-SVC is Available as a HLSP

https://archive.stsci.edu/hlsp/tess-svc

### The TESS Stellar Variability Catalog (TESS-SVC)

Primary Investigator: Tara Fetherolf

**HLSP Authors:** Tara Fetherolf, Joshua Pepper, Emilie Simpson, Stephen R. Kane, Teo Mocnik, John Edward English, Victoria Antoci, Daniel Huber, Jon M. Jenkins, Keivan Stassun, Joseph D. Twicken, Roland Vanderspek, Joshua N. Winn


Released: 2023-08-15

Updated: 2023-08-15

Primary Reference(s): Fetherolf et al. 2023 ☑

DOI: 10.17909/f8pz-vj63 ☐

Read Me

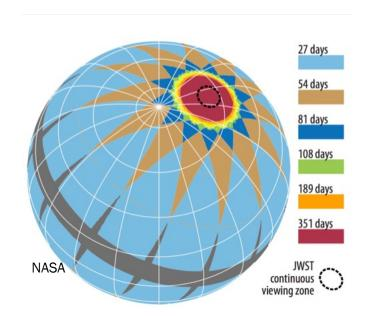



### **Luminosity Versus Variability Period**

Calculated stellar luminosities versus the measured variability periods of stars that are identified as significantly variable, and thus are included in TESS-SVC. The points are colored by the effective temperatures reported by the TESS Input Catalog (TIC; Stassun et al. 2018; Stassun et al. 2019), and luminosities are calculated from the effective temperatures and stellar radii available in the TIC (Stassun et al. 2018; Stassun et al. 2019). Several known astrophysical relationships are highlighted and labeled with faded ellipses.

### Next Steps

- Analyze TESS Extended Mission data
- Extend periodogram search to longer baselines: 13+ days
- Incorporate other stellar activity indicators
- Measure stellar activity cycles



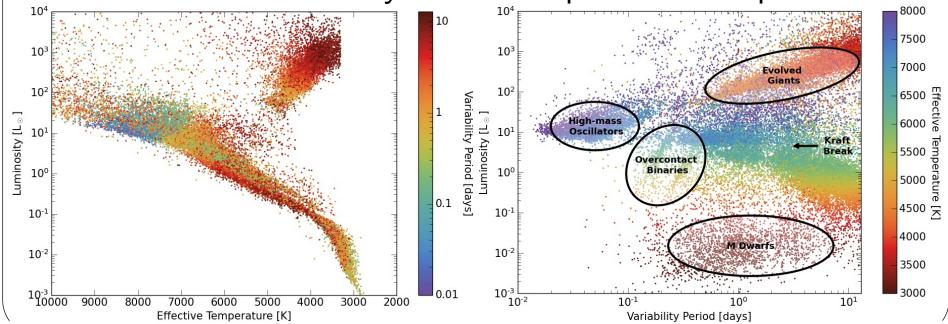






- TESS-SVC contains ~84,000 stars that are significantly variable on timescales of 0.01-13 days
- TESS-SVC probes multiple realms of stellar astrophysics

 Future work includes updating catalog and investigating how stellar activity effects exoplanet atmospheres



# Thank You!